

Persbericht

Buiten beurstijd - Gereglementeerde informatie*

Brussel, 18 april 2023 (8 uur CEST)

KBC maakt de impact van IFRS 17 op de resultatenrekening bekend met aangepaste vergelijkende resultaten, belangrijke ratio's en verwachtingen op korte en lange termijn.

De nieuwe boekhoudregels voor de opname, waardering en presentatie van verzekeringscontracten (IFRS 17) zijn verplicht voor de verslagperiode die op 1 januari 2023 begint, met vereisten voor vergelijkbare cijfers voor 2022. IFRS 17 heeft geen impact op de common equity ratio van KBC Groep, het dividendbeleid of de Solvency II-ratio van KBC Verzekeringen. Aangezien KBC Groep een geïntegreerde bank-verzekeraar is, verandert de resultatenrekening wèl wezenlijk.

Als gevolg van de toepassing van IFRS 17 is de **resultatenrekening van KBC Groep**, als geïntegreerde bankverzekeraar, bijgewerkt om de nieuwe posten ingevoerd door IFRS 17 op te nemen (bv. verzekeringsopbrengsten, verzekeringsfinancieringsbaten en -lasten en lasten uit hoofde van verzekeringsdiensten). Andere posten van de resultatenrekening die verband hielden met IFRS 4 zijn uitgesloten of anders voorgesteld. Voor een meer gedetailleerd overzicht inclusief aangepaste winst-enverliescijfers voor het boekjaar 2022 met een uitgebreide reconciliatie per kwartaal, evenals de impact op een aantal belangrijke **ratio's**, verwijzen we naar de bijgevoegde presentatie, die ook op onze website <u>www.kbc.com</u> werd gepubliceerd.

Als gevolg van de nieuwe resultatenrekening zijn ook de **verwachtingen op korte en lange termijn vertaald** van IFRS 4 naar IFRS 17, wat leidt tot de volgende aanpassingen:

- Totale opbrengsten voor boekjaar 2023: 11,15 miljard euro volgens IFRS 17 (tegenover 9,4 miljard euro volgens IFRS 4, voornamelijk als gevolg van presentatiewijzigingen in de totale opbrengsten volgens IFRS 17)
- Totale operationele uitgaven exclusief bank- en verzekeringstaksen, plus verzekeringsprovisies voor boekjaar 2023: 4,75 miljard euro (tegenover 4,4 miljard euro volgens IFRS 4, een stijging die uitsluitend het gevolg is van het feit dat de verzekeringsprovisies (onderdeel van de lasten uit hoofde van verzekeringsdiensten) onder IFRS 17 aan de doelstelling worden toegevoegd)
- CAGR totale opbrengsten (tussen 2022 en 2025): ca. 7,3% (tegenover ca. 6,6% volgens IFRS 4¹, voornamelijk als gevolg van presentatiewijzigingen in de totale opbrengsten volgens IFRS 17)
- CAGR totale operationele uitgaven exclusief bank- en verzekeringstaksen, plus verzekeringsprovisies (tussen 2022 en 2025): ca. 2,3% (tegenover ca. 1,8% volgens IFRS 4, een stijging die uitsluitend het gevolg is van het feit dat de verzekeringsprovisies (onderdeel van de lasten uit hoofde van verzekeringsdiensten) onder IFRS 17 aan de doelstelling worden toegevoegd).

IFRS 17 heeft geen gevolgen voor de andere verwachtingen op korte en lange termijn (nettorenteinkomsten, kredietkostenratio, gecombineerde ratio, enz.).

_

¹ Rekening houdend met de voorziening van 149 miljoen euro vóór belastingen voor de ICEC-vordering, die als een negatieve post in de overige netto-inkomsten werd geboekt, waardoor de totale opbrengsten van 2022 daalden.

Meer details over de impact van IFRS 17 voor KBC Groep vindt u in de presentatie bij dit persbericht en op www.kbc.com.

Voor meer informatie kunt u contact opnemen met:

Kurt De Baenst, directeur Investor Relations, KBC Groep Tel.: +32 2 429 35 73 — E-mail: kurt.debaenst@kbc.be

Viviane Huybrecht, directeur Corporate Communicatie/woordvoerster KBC-groep

Tel.: + 32 2 429 85 45 - E-mail: pressofficekbc@kbc.be

* Dit nieuwsbericht bevat informatie waarop de Europese transparantieregelgeving voor beursgenoteerde bedrijven van toepassing is.

KBC Groep NV

Havenlaan 2 – 1080 Brussel Viviane Huybrecht Directeur Corporate communicatie/ Woordvoerster Tel. 02 429 85 45 Persdienst
Tel. 02 429 65 01 Stef Leunens
Tel. 02 429 29 15 Ilse De Muyer
Tel. 02 429 32 88 Pieter Kussé
Tel. 02 429 85 44 Sofie Spiessens
pressofficekbc@kbc.be

KBC-persberichten zijn beschikbaar op www.kbc.com
Volg ops op were twitter com/kbc grou

Volg ons op www.twitter.com/kbc group

IFRS 17 at KBC Group

Full year 2022 restated figures, KPIs & guidance

Analysts and investors – Tuesday 18th April 2023





Most important changes from new IFRS 17 accounting

Because the new accounting rules for the recognition, measurement and presentation of insurance contracts (IFRS 17) are mandatory for the reporting period beginning on 1 January 2023, with requirements for comparable figures for 2022, the following presentation is providing an overview to understand and analyse the impact on KBC Group on different aspects.

- 1 New accounting framework
- 2 Impact at transition
- 3 New structure of the income statement and restated 2022 figures
- 4 Change in Key Performance Indicators
- 5 Translation Short-Term and Long-Term financial guidance from IFRS 4 to IFRS 17

A Annex

Recap of information from note 6.10 in the FY22 Annual Report



1. New accounting framework


Recap of information from note 6.10 in the FY22 Annual Report

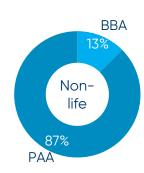
IFRS 17 (Insurance contracts) is effective from 1 January 2023 (with retrospective application for 2022) and replaces IFRS 4:

- New accounting framework underlying economics and steering of the business do not change
- No change to KBC Group CET1 ratio no change to capital distribution policy no change to KBC Insurance Solvency II ratio
- New structure of KBC specific bank-insurance integrated income statement and some changes to the balance sheet
- Belgium unit-linked contracts are not accounted for under IFRS 17, but remain accounted for under IFRS 9, as they do not contain an insurance component

Different measurement approaches for insurance liabilities

Building Block Approach	- BBA	General model	Long-term life insurance contracts
Variable Fee Approach	- VFA	Contracts with direct participation features	Long-term unit-linked contracts in CEE (not Belgium)
Premium Allocation Approach	- PAA	Simplified approach for short-term business	Short-term non-life insurance contracts and reinsurance

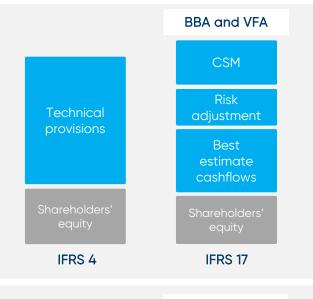




KBC Insurance contracts, mainly:

1. New accounting framework

Comparing balance sheet (liability side)





Recap of information from note 6.10 in the FY22 Annual Report

Building blocks IFRS 17 insurance liability (BBA and VFA):

- + Insurance technical reserves are calculated at 'discounted best estimate future cash flows'
- + Risk adjustment reserve is added for additional uncertainty
- + Life: Contractual service margin (CSM) represents future (unearned) profits from long-term contracts

At transition, three approaches to calculate CSM:

- Full Retrospective Approach: requires full history to date of transition
- Modified Retrospective Approach: simplifications to address data gaps
- Fair Value Approach: CSM is difference between discounted expected cash flows and fair value of the contract according to IFRS 13

At initial recognition, all new business during the year are grouped:

- Profitable contracts
 - CSM will be released in P&L over time when services are provided
- Doubtful contracts
- Onerous contracts: a loss component is immediately recognised in P&L

Building blocks IFRS 17 insurance liability (PAA):

- + No change to **non-life unearned premium reserve** (liability for remaining coverage, LRC)
- + Discounted best estimate future cash flows (part of liability for incurred claims, LIC)
- + Risk adjustment reserve (part of liability for incurred claims, LIC)

New accounting framework Impact at transition **KPIs** ST & LT Guidance Income statement Annex

1. New accounting framework

Recap of information from note 6.10 in the FY22 Annual Report

KEY ACCOUNTING CHOICES

	KBC'S CHOICE	RATIONALE
Transition approach CSM	Predominantly Fair Value Approach	Costs versus benefits of full retrospective approach
Risk adjustment	Life: 75% confidence levelNon-life: 90% confidence level	Reflects an appropriate level of prudence in relation to the best estimate
Discount curve	Life: top-down approachNon-life: bottom-up approach	Top-down, as required by IFRS 17, when expected cashflows depend on underlying assets (life)
Bond classification	 Life: all bonds at FVOCI Non-life: 90% at AC and 10% at FVOCI (except for workmen's compensation in Belgium: all FVOCI) 	 Life: long-term settlements Non-life: short-term (mainly) and long-term settlements
Equity classification	 All equity instruments held are reclassified to FVOCI (abolishment overlay approach) 	To avoid P&L volatility due to changes in equity markets
Valuation changes	Impact on insurance liabilities due to changes in market interest rates: BBA/PAA (LIC): Impact goes through equity (OCI) VFA: Impact goes through IFIE P&L	 To avoid P&L volatility for BBA/PAA (LIC) liabilities Offsetting impact of FV changes in covering assets also goes through P&L (FIFV) for VFA liabilities

2. Impact at IFRS 17 transition of -673m EUR on Own Equity

One-off impact when moving from IFRS 4 closing balance at 31/12/2021 to IFRS 17 opening balance at 1/1/2022:

Impact of transition to IFRS 17

Difference between:

- IFRS 4 booked technical provisions and IFRS 17 insurance liabilities (Discounted Best Estimates + Risk Adjustment + CSM)
- Negative impact in Life business (-1 857m EUR before tax), partially compensated by positive impact in Non-life business (a.o. due to claims discounting, +372m EUR before tax)

Technical provisions

Shareholde rs' equity

1.4bn EUR

0.5bn EUR

IFRS 17

-1 102m EUR after tax

Impact of reclassification of financial assets

 Mainly as a result of the redesignation of financial assets covering the insurance liabilities between Amortised Cost and Fair value through OCI

+428m EUR after tax

Impact on own equity: -673m EUR Recap of information from note 6.10 in the FY22 Annual Report

But no impact on:

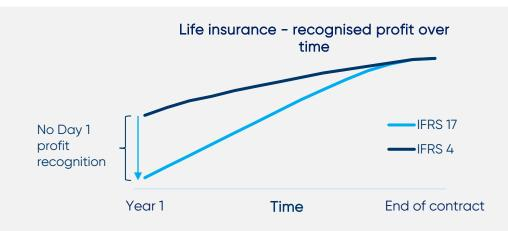
- KBC Group CET1 ratio
- KBC Group's capital distribution policy
- KBC Insurance Solvency II ratio

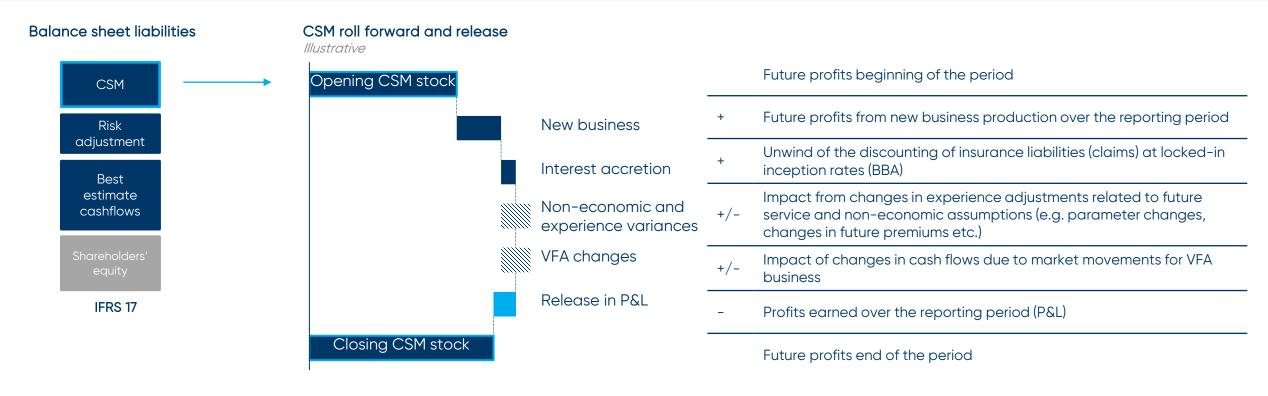


3. New structure of the income statement | Life CSM movement

Life insurance profit will not change due to IFRS 17 but will be recognised over the lifetime of the contract instead of gaining a day 1 profit under IFRS 4

- Earnings will mainly be generated by the release of the CSM over time according to the coverage provided
- Changes in market impacts and assumptions will be spread over the remaining life of the impacted contracts





3. New structure of the income statement | Changes in net income

Changes in net income

Illustrative



+ Discounting of new claims leads to lower initial charges in P&L (partly offset by discount unwind in investment result (IFIE))

+ Release of CSM over the reporting period (only life insurance)

+/- Difference between expected and actual claims & expenses

+/- Movement in loss component

+/- Net change of risk adjustment on new claims and release of risk adjustment on previously booked claims

- Abolishment of the overlay approach on equity instruments (realised gains on sales nor impairments recognised in P&L)

Unwind of the discounting of insurance liabilities (claims) at locked-in inception

- o **Non-Life:** insurance revenue comparable to earned premiums, main difference in <u>discounting</u> of claims under IFRS 17 (and to a more limited extent the introduction of risk adjustment and loss component)
- o Life: Income recognised as services are provided over the life of the contract
 - · Earnings will mainly be generated by the release of the CSM,
 - Changes in market impacts and assumptions will be spread over the remaining life of the impacted contracts except at the occurrence of a loss component

rates (IFIE)

- o **Abolishment of the IFRS 9 overlay approach** on equity instruments:
 - KBC Insurance has chosen to reclassify the equity portfolio to FVOCI, meaning that only dividend income will be recognised in P&L
 - Realised gains or losses on the sale of the equity instruments, as also impairments, will no longer be recognised in P&L
- o **New elements** (IFIE, ISE...) are introduced that will modify the income statement of KBC (see next slides)

3. New structure of the income statement | KBC Group

For more detailed information on the different building blocks of the new income statement, see **Annex**

IFRS 4

Net interest income

Earned insurance premiums (before reinsurance)

Non-Life Life

Technical insurance charges (before reinsurance)

Non-Life Life

Ceded reinsurance result

Dividend income

Net result from FI at FV through profit or loss

Net fee and commission income

Net realised result from debt instr FV through OCI

Net other income

Total income

Operating expenses

Opex without banking tax

Banking tax

Impairment

Share in results of assoc. comp. & joint ventures

Result before tax

Income tax expense

Result after tax

IFRS 17

Net interest income

1 Insurance revenues before reinsurance

Non-Life Life

Dividend income

Net result from FI at FV through profit or loss

Net fee and commission income

2 Insurance finance income and expense

Net other income

Total income

Operating expenses (excl. directly attr. from insurance)

Total Opex without banking and insurance tax
Total banking and insurance tax

- 8 Minus: Opex allocated to insurance service expenses
- 3 Insurance service expenses before reinsurance Non-Life

Life

Net result from reinsurance contracts held
 Impairment

Share in results of assoc. comp. & joint ventures

Result before tax

Income tax expense

Result after tax

✓ New items are introduced in IFRS 17 P&L:

- Insurance revenues before reinsurance: release of CSM, risk adjustment, allocated commissions, expected claims and expenses
- 2. Insurance finance income and expense (IFIE): unwind of the discounting of (claims) at locked-in rates, FV movement unit-linked liabilities (VFA)
- 3. Insurance service expenses (ISE): incurred claims, directly attributable expenses, loss component and paid commissions (amortised)

✓ Certain items are not applicable anymore:

- 4. Earned insurance premiums
- 5. Technical insurance charges
- 6. Overlay approach on equity instruments included in FIFV result under IFRS 4

√ Other items are represented differently

- 7. Opex under IFRS 17 only represents non-directly attributable expenses
- 8. Directly attributable expenses are reported under ISE and partly amortised over the lifetime of the insurance contract
- 9. Ceded reinsurance result (premiums paid and recoveries) shifts below Total income
- 10. Commissions paid for insurance contracts shift to ISE, below Total income (also amortised over the lifetime of the contract)
- 11. Net realised result from debt instruments FVOCI has shifted to Net other income (not IFRS 17 related)



3. Overview of FY2022 restated P&L

IFRS 17					
	1Q 2022	2Q 2022	3Q 2022	4Q 2022	FY 2022
Net interest income	1,201	1,248	1,297	1,417	5,162
Insurance revenues before reinsurance	578	603	621	621	2,423
Non-Life	492	506	527	526	2,050
Life	86	98	94	94	373
Dividend income	7	21	22	10	59
Net result from FI at FV through profit or loss	89	38	35	90	252
Net fee and commission income	570	542	557	549	2,218
Insurance finance income and expense	4	2	-39	-63	-96
Net other income	47	69	3	-103	16
Total income	2,497	2,522	2,496	2,520	10,035
Operating expenses (excl. directly attr. from insurance)	-1,395	-944	-952	-1,036	-4,327
Total Opex without banking and insurance tax	-1,002	-973	-1,041	-1,143	-4,159
Total banking and insurance tax	-514	-94	-23	-15	-646
Minus: Opex allocated to insurance service expenses	121	123	112	121	478
Insurance service expenses before reinsurance	-516	-421	-504	-467	-1,908
Non-Life	-430	-442	-445	-416	-1,733
Life	-86	21	-59	-51	-174
Net result from reinsurance contracts held	12	-2	-15	-15	-20
Impairment	-20	-28	-102	-132	-282
Share in results of assoc. comp. & joint ventures	-3	-2	-3	-2	-10
Result before tax	575	1,126	920	867	3,488
Income tax expense	-123	-240	-168	-139	-670
Result after tax	452	887	752	727	2,818

IFRS 4					
	1Q 2022	2Q 2022 S	3Q 2022 <i>4</i>	4Q 2022 I	FY 2022
Net interest income	1,200	1,248	1,297	1,416	5,161
Earned insurance premiums (before reinsurance)	777	769	789	861	3,196
Non-Life	487	503	521	522	2,033
Life	290	266	268	339	1,163
Technical insurance charges (before reinsurance)	-570	-533	-502	-620	-2,224
Non-Life	-291	-280	-284	-298	-1,153
Life	-279	-252	-218	-322	-1,071
Ceded reinsurance result	24	2	-7	-21	-2
Dividend income	7	21	22	10	59
Net result from FI at FV through profit or loss	143	89	56	117	406
Net fee and commission income	482	451	463	451	1,847
Net realised result from debt instr FV through OCI	-2	-14	-5	-1	-22
Net other income	54	90	2	-106	40
Total income	2,116	2,123	2,115	2,108	8,463
Operating expenses	-1,520	-1,071	-1,067	-1,160	-4,818
Opex without banking tax	-1,007	-976	1 0 1 1		4 4 7 2
	-1,007	-976	-1,044	-1,145	-4,1/2
Banking tax	-514	-976 -94	-1,044	-1,145 -15	•
	•		, -	•	•
Banking tax Impairment	•		, -	•	-646
Impairment Share in results of assoc. comp. & joint ventures	-514	-94	-23	-15	-646 -284
Banking tax Impairment	-514 -22	-94 -28	-23 -101	-15 -132	-646 -284 -10
Impairment Share in results of assoc. comp. & joint ventures	-514 -22 -3	-94 -28 -2	-23 -101 -3	-15 -132 -2	-4,172 -646 -284 -10 3,351 -608



3. P&L reconciliation IFRS 4 - IFRS 17 | 1Q22

Result after tax IFRS 17 vs IFRS 4	-6m
Abolishment overlay approach	-23m
Difference Non-life: mainly due to discounting of claims	+1m
Difference Life: mainly due to application of FVA (interest accretion at lower locked-in rate) and release CSM	+25m
Income tax	-10m

Insurance revenues (IFRS 17) vs Earned insurance premiums (IFRS 4), due to differences in valuation	-199m
Non-Life (of which PAA 484m, BBA 8m)	+4m
Life (of which BBA 74m, VFA 6m, PAA 6m) decline mainly due to excl. investment component	-203m
Net Result FI at FV through P&L (FIFV)	-54m
Abolishment overlay approach	-23m
FV changes unit-linked liab. (VFA) to IFIE	-30m
Net Fee & Commission Income (NFCI)	+88m
Commissions & fees paid re. IFRS17 contracts shift to Insurance service expenses (ISE)	+88m
Insurance finance income and expense (IFIE)	+4m
Unwind of discounting insurance liabilities	-26m
FV changes unit-linked liab. (VFA) from FIFV	+30m

IFRS 17		IFRS 4	
	1Q 2022		1Q 2022
Net interest income	1,201	Net interest income	1,200
Insurance revenues before reinsurance	578	Earned insurance premiums (before reinsurance)	777
Non-Life	492	Non-Life	487
Life	86	Life	290
		Technical insurance charges (before reinsurance)	-570
		Non-Life	-291
		Life	-279
		Ceded reinsurance result	24
Dividend income	7	Dividend income	7
Net result from FI at FV through profit or loss	89	Net result from FI at FV through profit or loss	143
Net fee and commission income	570	Net fee and commission income	482
Insurance finance income and expense	4		
		Net realised result from debt instr FV through OCI	-2
Net other income	47	Net other income	54
Total income	2,497	Total income	2,116
Operating expenses (excl. directly attr. from insurance)	-1,395	Operating expenses	-1,520
Total Opex without banking and insurance tax	-1,002	Opex without banking tax	-1,007
Total banking and insurance tax	-514	Banking tax	-514
Minus: Opex allocated to insurance service expenses	121		
Insurance service expenses before reinsurance	-516		
Non-Life	-430		
Life	-86		
Net result from reinsurance contracts held	12		
Impairment	-20	Impairment	-22
Share in results of assoc. comp. & joint ventures	-3	Share in results of assoc. comp. & joint ventures	-3
Result before tax	575	Result before tax	571
Income tax expense	-123	Income tax expense	-113
Result after tax	452	Result after tax	458



3. P&L reconciliation IFRS 4 – IFRS 17 | 1Q22 (continued)

Other Total income changes	+543m
Net Interest Income (NII)	+1m
Net other income (NOI) (incl2m Net realised result from debt instruments FVOCI shifted to NOI, not IFRS 17 related)	-4m
Shift below Total income line Technical insurance charges to ISE Ceded reinsurance result	+546 +570m -24m

Total Opex without banking and insurance tax	+5m
Different recognition pattern of directly attributable expenses	+5m

Insurance service expenses (IFRS 17) vs Techn. ins. +54m charges (IFRS 4) Lower: excluding investment component (life), uprenting of insurance liabilities shifted to IFIE line and claims are recognised on a discounted best estimate basis Higher: including amortised commissions and directly attributable expenses

Net result from reins. contracts (IFRS 17) vs Ceded reins. result (IFRS 4)	-12m
Less conservative initial valuation of large claims (February storm) compared to IFRS 4	-12m

Income tax	-10m
Impact overlay approach is tax exempted while taxable result under IFRS 17 increases, explaining the increased (deferred) income tax (timing difference in recognising taxes)	

IFRS 17		IFRS 4	
	1Q 2022		1Q 2022
Net interest income	1,201	Net interest income	1,200
Insurance revenues before reinsurance	578	Earned insurance premiums (before reinsurance)	777
Non-Life	492	Non-Life	487
Life	86	Life	290
		Technical insurance charges (before reinsurance)	-570
		Non-Life	-291
		Life	-279
		Ceded reinsurance result	24
Dividend income	7	Dividend income	7
Net result from FI at FV through profit or loss	89	Net result from FI at FV through profit or loss	143
Net fee and commission income	570	Net fee and commission income	482
Insurance finance income and expense	4		
		Net realised result from debt instr FV through OCI	-2
Net other income	47	Net other income	54
Total income	2,497	Total income	2,116
Operating expenses (excl. directly attr. from insurance)	-1,395	Operating expenses	-1,520
Total Opex without banking and insurance tax	-1,002	Opex without banking tax	-1,007
Total banking and insurance tax	-514	Banking tax	-514
Minus: Opex allocated to insurance service expenses	121		
Insurance service expenses before reinsurance	-516		
Non-Life	-430		
Life	-86		
Net result from reinsurance contracts held	12		
Impairment	-20	Impairment	-22
Share in results of assoc. comp. & joint ventures	-3	Share in results of assoc. comp. & joint ventures	-3
Result before tax	575	Result before tax	571
Income Ann announce	-123	Income tax expense	-113
Income tax expense	123	meeme tax expense	



3. P&L reconciliation IFRS 4 - IFRS 17 | 2Q22

Result after tax IFRS 17 vs IFRS 4	+76m
Abolishment overlay approach	-4m
Difference Non-life	-7m
Difference Life: mainly due to reversal loss component (80m EUR) and impact of interest accretion at lower locked-in rate (FVA)	+114m
Income tax	-28m

Insurance revenues (IFRS 17) vs Earned insurance premiums (IFRS 4) due to differences in valuation	-166m
Non-Life (of which PAA 498m, BBA 8m)	+3m
Life (of which BBA 85m, VFA 6m, PAA 7m) decline mainly due to excl. investment component	-168m

Net result FI at FV through P&L (FIFV)	-51m
Abolishment overlay approach	-4m
FV changes unit-linked liab. (VFA) to IFIE	-46m

Net Fee & Commission Income (NFCI)	+91m
Commissions & fees paid re. IFRS 17 contracts shift to Insurance service expenses (ISE)	+91m

Insurance finance income and expense (IFIE)	+2m
Unwind of discounting insurance liabilities	-44m
FV changes unit-linked liab. (VFA) from FIFV	+46m

IFRS 17		IFRS 4	
	2Q 2022		2Q 2022
Net interest income	1,248	Net interest income	1,248
Insurance revenues before reinsurance	603	Earned insurance premiums (before reinsurance)	769
Non-Life	506	Non-Life	503
Life	98	Life	266
		Technical insurance charges (before reinsurance)	-533
		Non-Life	-280
		Life	-252
		Ceded reinsurance result	2
Dividend income	21	Dividend income	21
Net result from FI at FV through profit or loss	38	Net result from FI at FV through profit or loss	89
Net fee and commission income	542	Net fee and commission income	451
Insurance finance income and expense	2		
		Net realised result from debt instr FV through OCI	-14
Net other income	69	Net other income	90
Total income	2,522	Total income	2,123
Operating expenses (excl. directly attr. from insurance)	-944	Operating expenses	-1,071
Total Opex without banking and insurance tax	-973	Opex without banking tax	-976
Total banking and insurance tax	-94	Banking tax	-94
Minus: Opex allocated to insurance service expenses	123		
Insurance service expenses before reinsurance	-421		
Non-Life	-442		
Life	21		
Net result from reinsurance contracts held	-2		
Impairment	-28	Impairment	-28
Share in results of assoc. comp. & joint ventures	-2	Share in results of assoc. comp. & joint ventures	-2
Result before tax	1,126	Result before tax	1,023
Income tax expense	-240	Income tax expense	-211
Result after tax	887	Result after tax	811



3. P&L reconciliation IFRS 4 – IFRS 17 | 2Q22 (continued)

Other Total income changes	+524m
Net other income (NOI) (incl14m Net realised result from debt instruments FVOCI shifted to NOI, not IFRS 17 related)	-7m
Shift below Total income lineTechnical insurance charges to ISECeded reinsurance result	+531 +533m -2m

Total Opex without banking and insurance tax	+3m
Different recognition pattern of directly attributable expenses	+3m

Insurance service expenses (IFRS 17) vs Techn. ins. +112m charges (IFRS 4)

Lower: excluding investment component (life), uprenting of insurance liabilities shifted to IFIE line, claims are recognised on a discounted best estimate basis and reversal of loss component (80m) in 2Q22 due to higher expected profitability thanks to increasing interest rates

Higher: including amortised commissions and directly attributable expenses

Net result from reins. contracts (IFRS 17) vs Ceded	-4m
reins. result (IFRS 4)	

Less conservative initial valuation of large -4m claims compared to IFRS 4 (timing difference)

Income tax -28m

Impact overlay approach is tax exempted while taxable result under IFRS 17 increases, explaining the increased (deferred) income tax (timing difference in recognising taxes)

IFRS 17		IFRS 4	
	2Q 2022		2Q 2022
Net interest income	1,248	Net interest income	1,248
Insurance revenues before reinsurance	603	Earned insurance premiums (before reinsurance)	769
Non-Life	506	Non-Life	503
Life	98	Life	266
		Technical insurance charges (before reinsurance)	-533
		Non-Life	-280
		Life	-252
		Ceded reinsurance result	2
Dividend income	21	Dividend income	21
Net result from FI at FV through profit or loss	38	Net result from FI at FV through profit or loss	89
Net fee and commission income	542	Net fee and commission income	451
Insurance finance income and expense	2		
		Net realised result from debt instr FV through OCI	-14
Net other income	69	Net other income	90
Total income	2,522	Total income	2,123
Operating expenses (excl. directly attr. from insurance)	-944	Operating expenses	-1,071
Total Opex without banking and insurance tax	-973	Opex without banking tax	-976
Total banking and insurance tax	-94	Banking tax	-94
Minus: Opex allocated to insurance service expenses	123		
Insurance service expenses before reinsurance	-421		
Non-Life	-442		
Life	21		
Net result from reinsurance contracts held	-2		
Impairment	-28	Impairment	-28
Share in results of assoc. comp. & joint ventures	-2	Share in results of assoc. comp. & joint ventures	-2
Result before tax	1,126	Result before tax	1,023
Income tax expense	-240	Income tax expense	-211
Result after tax	887	Result after tax	811



3. P&L reconciliation IFRS 4 - IFRS 17 | 3Q22

Result after tax IFRS 17 vs IFRS 4	-24m
Abolishment overlay approach	-15m
Difference Non-life: mainly due to reassessing confidence levels in IFRS 4 not done in IFRS 17	-1m
Difference Life: mainly due to reassessing confidence levels in IFRS 4 not done in IFRS 17, partly offset by the impact of interest accretion at lower locked-in rate (FVA)	-7m
Income tax	Om

Insurance revenues (IFRS 17) vs Earned insurance premiums (IFRS 4), due to differences in valuation	-168m
Non-Life (of which PAA 518m, BBA 8m)	+6m
Life (of which BBA 78m, VFA 8m, PAA 8m) decline mainly due to excl. investment component	-174m

Net Result FI at FV through P&L (FIFV)	-21m
Abolishment overlay approach	-15m
FV changes unit-linked liab. (VFA) to IFIE	-5m

Net Fee & Commission Income (NFCI)	+94m
Commissions & fees paid re. IFRS 17 contracts shift to Insurance service expenses (ISE)	+94m

Insurance finance income and expense (IFIE)	-39m
Unwind of discounting insurance liabilities	-44m
FV changes unit-linked liab. (VFA) from FIFV	+5m

IFRS 17		IFRS 4	
	3Q 2022		3Q 2022
Net interest income	1,297	Net interest income	1,297
Insurance revenues before reinsurance	621	Earned insurance premiums (before reinsurance)	789
Non-Life	527	Non-Life	521
Life	94	Life	268
		Technical insurance charges (before reinsurance)	-502
		Non-Life	-284
		Life	-218
		Ceded reinsurance result	-7
Dividend income	22	Dividend income	22
Net result from FI at FV through profit or loss	35	Net result from FI at FV through profit or loss	56
Net fee and commission income	557	Net fee and commission income	463
Insurance finance income and expense	-39		
		Net realised result from debt instr FV through OCI	-5
Net other income	3	Net other income	2
Total income	2,496	Total income	2,115
Operating expenses (excl. directly attr. from insurance)	-952	Operating expenses	-1,067
Total Opex without banking and insurance tax	-1,041	Opex without banking tax	-1,044
Total banking and insurance tax	-23	Banking tax	-23
Minus: Opex allocated to insurance service expenses	112		
Insurance service expenses before reinsurance	-504		
Non-Life	-445		
Life	-59		
Net result from reinsurance contracts held	-15		
Impairment	-102	Impairment	-101
Share in results of assoc. comp. & joint ventures	-3	Share in results of assoc. comp. & joint ventures	-3
Result before tax	920	Result before tax	945
Income tax expense	-168	Income tax expense	-168
Result after tax	752	Result after tax	776



3. P&L reconciliation IFRS 4 - IFRS 17 | 3Q22 (continued)

Other Total income changes	+515m
Net other income (NOI) (incl5m Net realised result from debt instruments FVOCI shifted to NOI, not IFRS 17 related), a.o shift from impairments	+6m
Shift below Total income line Technical insurance charges to ISE Ceded reinsurance result	+509 +502m +7m

Total Opex without banking and insurance tax	+3m
Different recognition pattern of directly attributable expenses	+3m

	Insurance service expenses (IFRS 17) vs Techn. ins2m charges (IFRS 4)		
Lower: excluding investment component (life), upreinsurance liabilities shifted to IFIE line and clair recognised on a discounted best estimate basis			
	Higher: including amortised commissions and directly attributable expenses and reassessing of confidence levels in 3Q22 in IFRS 4, which was not done in IFRS 17		

Net result from reins. contracts (IFRS 17) vs Ceded reins. result (IFRS 4)	-8m
Less conservative initial valuation of large claims compared to IFRS 4	-8m

IFRS 17		IFRS 4	
	3Q 2022		3Q 2022
Net interest income	1,297	Net interest income	1,297
Insurance revenues before reinsurance	621	Earned insurance premiums (before reinsurance)	789
Non-Life	527	Non-Life	521
Life	94	Life	268
		Technical insurance charges (before reinsurance)	-502
		Non-Life	-284
		Life	-218
		Ceded reinsurance result	-7
Dividend income	22	Dividend income	22
Net result from FI at FV through profit or loss	35	Net result from FI at FV through profit or loss	56
Net fee and commission income	557	Net fee and commission income	463
Insurance finance income and expense	-39		
		Net realised result from debt instr FV through OCI	-5
Net other income	3	Net other income	2
Total income	2,496	Total income	2,115
Operating expenses (excl. directly attr. from insurance)	-952	Operating expenses	-1,067
Total Opex without banking and insurance tax	-1,041	Opex without banking tax	-1,044
Total banking and insurance tax	-23	Banking tax	-23
Minus: Opex allocated to insurance service expenses	112		
Insurance service expenses before reinsurance	-504		
Non-Life	-445		
Life	-59		
Net result from reinsurance contracts held	-15		
Impairment	-102	Impairment	-101
Share in results of assoc. comp. & joint ventures	-3	Share in results of assoc. comp. & joint ventures	-3
Result before tax	920	Result before tax	945
Income tax expense	-168	Income tax expense	-168
Result after tax	752	Result after tax	776



3. P&L reconciliation IFRS 4 - IFRS 17 | 4Q22

Result after tax IFRS 17 vs IFRS 4	+29m
Abolishment overlay approach	-43m
Difference Non-life: mainly due to parameter update in IFRS 17	+64m
Difference Life: mainly due to application of FVA (interest accretion at lower locked-in rate), CSM release and small reversal of loss component	+33m
Income tax	-24m

Insurance revenues (IFRS 17) vs Earned insurance premiums (IFRS 4), due to differences in valuation	-240m
Non-Life (of which PAA 516m, BBA 11m)	+4m
Life (of which BBA 83m, VFA 4m, PAA 8m) decline mainly due to excl. investment component	-245m

Net Result FI at FV through P&L (FIFV)	-27m
Abolishment overlay approach	-43m
FV changes unit-linked liab. (VFA) to IFIE	+15m

Net Fee & Commission Income (NFCI)	+98m
Commissions & fees paid re. IFRS 17 contracts shift to Insurance service expenses (ISE)	+98m

Insurance finance income and expense (IFIE)	-63m
Unwind of discounting insurance liabilities	-48m
FV changes unit-linked liab. (VFA) from FIFV	-15m

IFRS 17		IFRS 4	
	4Q 2022		4Q 2022
Net interest income	1,417	Net interest income	1,410
Insurance revenues before reinsurance	621	Earned insurance premiums (before reinsurance)	863
Non-Life	526	Non-Life	522
Life	94	Life	339
		Technical insurance charges (before reinsurance)	-620
		Non-Life	-298
		Life	-322
		Ceded reinsurance result	-21
Dividend income	10	Dividend income	10
Net result from FI at FV through profit or loss	90	Net result from FI at FV through profit or loss	117
Net fee and commission income	549	Net fee and commission income	453
Insurance finance income and expense	-63		
		Net realised result from debt instr FV through OCI	-1
Net other income	-103	Net other income	-106
Total income	2,520	Total income	2,108
Operating expenses (excl. directly attr. from insurance)	-1,036	Operating expenses	-1,160
Total Opex without banking and insurance tax	-1,143	Opex without banking tax	-1,145
Total banking and insurance tax	-15	Banking tax	-15
Minus: Opex allocated to insurance service expenses	121		
Insurance service expenses before reinsurance	-467		
Non-Life	-416		
Life	-51		
Net result from reinsurance contracts held	-15		
Impairment	-132	Impairment	-132
Share in results of assoc. comp. & joint ventures	-2	Share in results of assoc. comp. & joint ventures	-2
Result before tax	867	Result before tax	813
Income tax expense	-139	Income tax expense	-115
Result after tax	727	Result after tax	698



3. P&L reconciliation IFRS 4 – IFRS 17 | 4Q22 (continued)

Other Total income changes	+646m
Net Interest Income (NII)	+1m
Net other income (NOI) (incl1m Net realised result from debt instruments FVOCI shifted to NOI, not IFRS 17 related)	+4m
Shift below Total income line Technical insurance charges to ISE Ceded reinsurance result	+641 +620m +21m

Total Opex without banking and insurance tax	+2m
Different recognition pattern of directly attributable expenses	+2m

Insurance service expenses (IFRS 17) vs Techn. ins. +153m charges (IFRS 4)

Lower: excluding investment component (life), uprenting of insurance liabilities shifted to IFIE line, claims are recognised on a discounted best estimate basis and a parameter update in IFRS 17 (non-life)

Higher: including amortised commissions and directly attributable expenses

Net result from reins. contracts (IFRS 17) vs Ceded	+6m
reins. result (IFRS 4)	

Compensating impact compared to 1Q22 (less conservative initial valuation of storm claims) +6m

Income tax -24m

Impact overlay approach is tax exempted while taxable result under IFRS 17 increases, explaining the increased (deferred) income tax (timing difference in recognising taxes)

IFRS 17		IFRS 4	
	4Q 2022		4Q 2022
Net interest income	1,417	Net interest income	1,416
Insurance revenues before reinsurance	621	Earned insurance premiums (before reinsurance)	861
Non-Life	526	Non-Life	522
Life	94	Life	339
		Technical insurance charges (before reinsurance)	-620
		Non-Life	-298
		Life	-322
		Ceded reinsurance result	-21
Dividend income	10	Dividend income	10
Net result from FI at FV through profit or loss	90	Net result from FI at FV through profit or loss	117
Net fee and commission income	549	Net fee and commission income	451
Insurance finance income and expense	-63		
		Net realised result from debt instr FV through OCI	-1
Net other income	-103	Net other income	-106
Total income	2,520	Total income	2,108
Operating expenses (excl. directly attr. from insurance)	-1,036	Operating expenses	-1,160
Total Opex without banking and insurance tax	-1,143	Opex without banking tax	-1,145
Total banking and insurance tax	-15	Banking tax	-15
Minus: Opex allocated to insurance service expenses	121		
Insurance service expenses before reinsurance	-467		
Non-Life	-416		
Life	-51		
Net result from reinsurance contracts held	-15		
Impairment	-132	Impairment	-132
Share in results of assoc. comp. & joint ventures	-2	Share in results of assoc. comp. & joint ventures	-2
Result before tax	867	Result before tax	813
Income tax expense	-139	Income tax expense	-115
Result after tax	727	Result after tax	698



3. P&L reconciliation IFRS 4 - IFRS 17 | FY22

Result after tax IFRS 17 vs IFRS 4	+75m
Abolishment overlay approach	-86m
Difference Non-life: mainly due to parameter update in IFRS 17	+57m
Difference Life: mainly due to reversal loss component and impact of interest accretion at lower locked-in rate (FVA)	+166m
Income tax	-62m

Insurance revenues (IFRS 17) vs Earned insurance premiums (IFRS 4), due to differences in valuation	-773m
Non-Life	+17m
Life: decline mainly due to excl. investment component	-790m

Net Result FI at FV through P&L (FIFV)	-154m
Abolishment overlay approach	-86m
FV changes unit-linked liab. (VFA) to IFIE	-66m

Net Fee & Commission Income (NFCI)	+371m
Commissions & fees paid re. IFRS 17 contracts shift to Insurance service expenses (ISE)	+371m

Insurance finance income and expense (IFIE)	-96m
Unwind of discounting insurance liabilities	-162m
FV changes unit-linked liab. (VFA) from FIFV	+66m

IFRS 17		IFRS 4	
	FY 2022		FY 2022
Net interest income	5,162	Net interest income	5,16
Insurance revenues before reinsurance	2,423	Earned insurance premiums (before reinsurance)	3,19
Non-Life	2,050	Non-Life	2,03
Life	373	Life	1,163
		Technical insurance charges (before reinsurance)	-2,22
		Non-Life	-1,153
		Life	-1,07
		Ceded reinsurance result	-2
Dividend income	59	Dividend income	59
Net result from FI at FV through profit or loss	252	Net result from FI at FV through profit or loss	400
Net fee and commission income	2218	Net fee and commission income	1847
Insurance finance income and expense	-96		
		Net realised result from debt instr FV through OCI	-22
Net other income	16	Net other income	40
Total income	10,035	Total income	8,463
Operating expenses (excl. directly attr. from insurance)	-4,327	Operating expenses	-4,818
Total Opex without banking and insurance tax	-4,159	Opex without banking tax	-4,172
Total banking and insurance tax	-646	Banking tax	-646
Minus: Opex allocated to insurance service expenses	478		
Insurance service expenses before reinsurance	-1,908		
Non-Life	-1,733		
Life	-174		
Net result from reinsurance contracts held	-20		
Impairment	-282	Impairment	-284
Share in results of assoc. comp. & joint ventures	-10	Share in results of assoc. comp. & joint ventures	-10
Result before tax	3,488	Result before tax	3,35
Income tax expense	-670	Income tax expense	-608
Result after tax	2,818	Result after tax	2,743



3. P&L reconciliation IFRS 4 – IFRS 17 | FY22 (continued)

Other Total income changes	+2,224m
Net Interest Income (NII)	+1m
Net other income (NOI) (incl22m Net realised result from debt instruments FVOCI shifted to NOI, not IFRS 17 related)	-2m
Shift below Total income lineTechnical insurance charges to ISECeded reinsurance result	+2,226 +2,224m +2m

Total Opex without banking and insurance tax	+13m
Different recognition pattern of directly attributable expenses	+13m

Insurance service expenses (IFRS 17) vs Techn. ins. +316m charges (IFRS 4)

Lower: excluding investment component (life), uprenting of insurance liabilities shifted to IFIE line, claims are recognised on a discounted best estimate basis, a reversal of loss component and a parameter update in IFRS 17 (non-life)

Higher: including amortised commissions and directly attributable expenses

Net result from reins. contracts (IFRS 17) vs Ceded reins. result (IFRS 4)	-18m
Less conservative initial valuation of large claims compared to IFRS 4	-18m

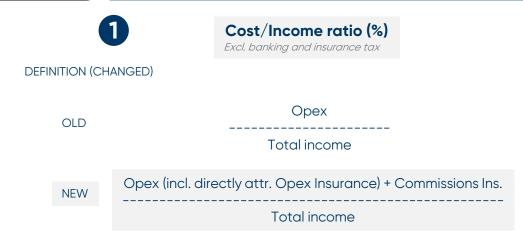
Income tax	-62m

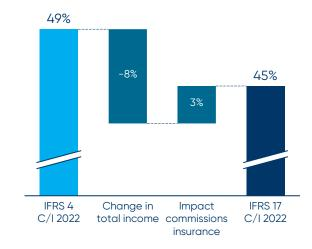
Impact overlay approach is tax exempted while taxable result under IFRS 17 increases, explaining the increased (deferred) income tax (timing difference in recognising taxes)

IFRS 17		IFRS 4	
	FY 2022		FY 2022
Net interest income	5,162	Net interest income	5,161
Insurance revenues before reinsurance	2,423	Earned insurance premiums (before reinsurance)	3,196
Non-Life	2,050	Non-Life	2,033
Life	373	Life	1,163
		Technical insurance charges (before reinsurance)	-2,224
		Non-Life	-1,153
		Life	-1,071
		Ceded reinsurance result	-2
Dividend income	59	Dividend income	59
Net result from FI at FV through profit or loss	252	Net result from FI at FV through profit or loss	406
Net fee and commission income	2218	Net fee and commission income	1847
Insurance finance income and expense	-96		
		Net realised result from debt instr FV through OCI	-22
Net other income	16	Net other income	40
Total income	10,035	Total income	8,463
Operating expenses (excl. directly attr. from insurance)	-4,327	Operating expenses	-4,818
Total Opex without banking and insurance tax	-4,159	Opex without banking tax	-4,172
Total banking and insurance tax	-646	Banking tax	-646
Minus: Opex allocated to insurance service expenses	478		
Insurance service expenses before reinsurance	-1,908		
Non-Life	-1,733		
Life	-174		
Net result from reinsurance contracts held	-20		
Impairment	-282	Impairment	-284
Share in results of assoc. comp. & joint ventures	-10	Share in results of assoc. comp. & joint ventures	-10
Result before tax	3,488	Result before tax	3,351
Income tax expense	-670	Income tax expense	-608
Result after tax	2,818	Result after tax	2,743



4. Change in Key Performance Indicators

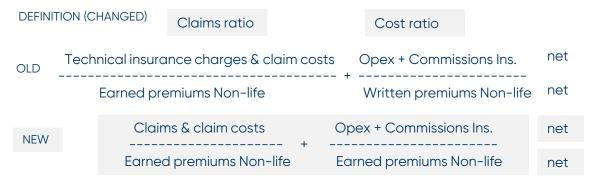


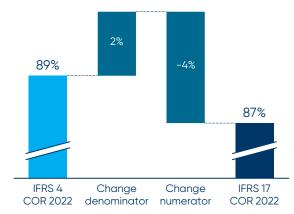


- Similar to IFRS 4: cost efficiency measure at KBC Group level
- Change compared to IFRS 4: changes in numerator (incl. insurance commissions) and denominator (due to the new IFRS 17 income statement, as explained in previous slides)



Combined ratio Non-life (%)





- <u>Similar to IFRS 4</u>: combined ratio on a net/net basis i.e., both numerator and denominator net of reinsurance impact
- Changes compared to IFRS 4:
 - Denominator of both claims ratio and cost ratio is equal under IFRS 17

 (i.e., earned premiums non-life PAA), while under IFRS 4 claims ratio was based on earned premiums and cost ratio on written premiums
 - Numerator Claims ratio is mainly impacted by parameter update in 4Q22 under IFRS 17 and to a lesser extent discounting of claim reserves
 - Numerator Cost ratio includes both non-directly attributable costs and directly attributable costs (as before)



4. Change in Key Performance Indicators

3

Return on Equity (%)

DEFINITION (CHANGED)

OLD

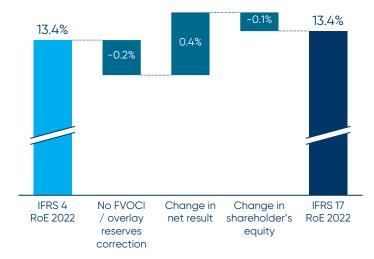
Net result -AT1 coupon

Average parent shareholders' equity (excl. FVOCI and overlay reserves)

NEW

Net result – AT1 coupon

Average parent shareholders' equity



- <u>Change compared to IFRS 4</u>: parent shareholders' equity will no longer be corrected for FVOCI/overlay reserves under IFRS 17 (definition change by KBC)
- Furthermore, OCI reserve has a compensating impact from IFIE through OCI

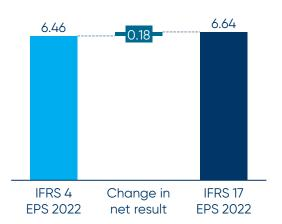
4

Earnings per share (EUR)

DEFINITION (NO CHANGE)

Net result – AT1 coupon

Average number of shares



• Due to the impact of IFRS 17 of +75m EUR on the net result of 2022, the earnings per share increase

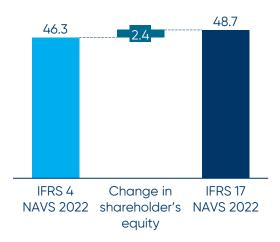
5

Net asset value per share (EUR)

DEFINITION (NO CHANGE)

Parent shareholders' equity

Number of shares



 Due to the first-time application impact of IFRS 17 on parent shareholders' equity (-673m EUR), the impact of P&L (+75m EUR) over 2022 and the impact on OCI (+1.6bn EUR) over 2022 due to the IFRS 17 difference with IFRS 4, the NAV per share increases

New accounting framework

Impact at transition

Income statement

KPIs

ST & LT Guidance

Annex



5. Translation ST and LT financial guidance from IFRS 4 to IFRS 17

Full-year 2023 guidance	Old IFRS 4	New IFRS 17	Underlying movement
Net Interest Income	5.7 bn EUR	5.7 bn EUR	Unchanged
Total income	9.4 bn EUR	11.15 bn EUR	Mainly presentation changes in Total income and abolishment of the overlay approach under IFRS 17, see next slide
Total OPEX (excl. banking and insurance tax) and insurance commissions	4.4 bn EUR	4.75 bn EUR	An increase only as a result of the insurance commissions (part of ISE) being added to the target under IFRS 17
Credit Cost ratio	20-25 bps	20-25 bps	Unchanged

3-year financial guidance (based on 2022 reported numbers)	Old IFRS 4	IFRS 4 adjusted*	New IFRS 17*	Underlying movement
CAGR Total income ('22-'25)	<u>+</u> 6.0%	<u>+</u> 6.6%	<u>+</u> 7.3%	Mainly presentation changes in Total income
CAGR OPEX (excl. banking and insurance tax) and insurance commissions ('22-'25)	<u>+</u> 1.8%		<u>+</u> 2.3%	An increase only as a result of the insurance commissions (part of ISE) being added to the target under IFRS 17
Combined ratio	<u><</u> 92%		<u><</u> 92%	Unchanged
Credit Cost ratio (TTC)	25-30 bps		25-30 bps	Unchanged

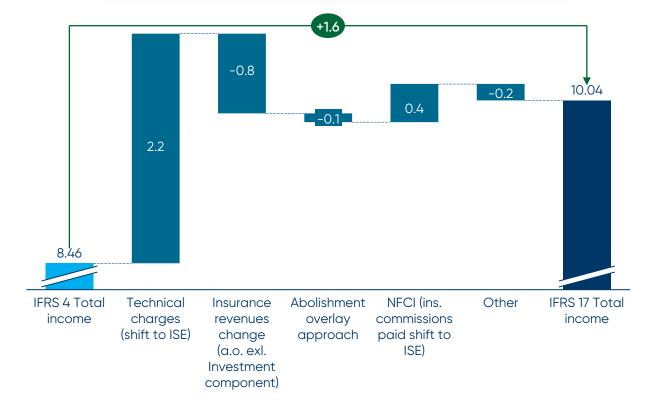
^{*}Taking into account the 149m EUR pre-tax provision for the ICEC claim, reducing total income of 2022



5. Translation ST and LT financial guidance from IFRS 4 to IFRS 17

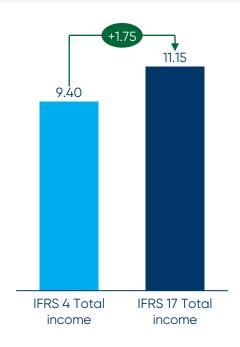
FY 2022 Total income presentation changes

In bn EUR



FY 2023 Total income guidance

In bn EUR





IFRS 17

Net Interest Income

Insurance revenues before reinsurance

Non-Life

Life

Dividend income

Net Result from FI at FV through profit or loss

Net Fee and Commission Income

Insurance finance income and expense

Net other income

Total income

Operating expenses (excl. directly attr. from insurance)

Total Opex without banking and insurance tax

Total banking and insurance tax

MINUS: Opex allocated to insurance service expenses

Insurance service expenses before reinsurance

Non-Life

Life

Net result from reinsurance contracts held

Impairment

Share in results of assoc. comp & joint ventures

Result before tax

Income tax

Result after tax

√ Total income will increase substantially:

- <u>Under IFRS 4</u>: Total income re. insurance business is a 'margin' being 'premium income' minus 'technical charges' (mainly incurred claims)' minus 'paid commissions to intermediaries'
- <u>Under IFRS 17</u>: Total income re. insurance business focus on the received premium (= insurance revenue). A shift below the line 'Total income' of the 'technical charges' and 'commissions paid related to insurance contracts' towards 'Insurance service expenses'
- ✓ Life insurance revenue (as part of Total income) will be lower than gross earned premiums (IFRS 4):
 - <u>Saving/investment component</u> of the life insurance contract is no longer recognised as income (which is the case under IFRS 4), causing a strong decline of life insurance revenue. The investment component (= deposit, increase of insurance liability) reflects the amount repayable upon expiration of the contract, irrespective of the insured event.
 - Only the <u>insurance component</u> is recognised as income and released over the lifetime of the insurance contract
- Depending on the measurement method applied, the pattern of insurance revenue recognition and the composition of the insurance revenue are different:
 - <u>Under PAA</u>: premium is recognised as income on a pro rata temporis basis (mainly for non-life products). As such, no big change compared to IFRS 4.
 - <u>Under BBA and VFA</u>: revenue is recognised over the lifetime of the contract
 - release Best Estimate (expected claims and expenses, including acquisition costs, for the period)
 + release risk adjustment according expectations (will be partially offset by the actual claims recognised below the total income line)
 - release of CSM according services provided over the reporting period



IFRS 17

Net Interest Income

Insurance revenues before reinsurance

Non-Life

Life

Dividend income

Net Result from FI at FV through profit or loss

Net Fee and Commission Income

Insurance finance income and expense

Net other income

Total income

Operating expenses (excl. directly attr. from insurance)

Total Opex without banking and insurance tax

Total banking and insurance tax

MINUS: Opex allocated to insurance service expenses

Insurance service expenses before reinsurance

Non-Life

Life

Net result from reinsurance contracts held

Impairment

Share in results of assoc. comp & joint ventures

Result before tax

Income tax

Result after tax

- ✓ Net Result from FI at FV through P&L will decline due to abolishment of overlay approach
 - IFRS 9 overlay approach on equity instruments ends at the implementation of IFRS 17
 - KBC's choice to reclassify the equity instruments to 'Fair value through OCI with no recycling' means that only dividend income will be recognised in the income statement
 - Realised gains or losses on the sale of equity instruments, as also impairments, will no longer be recognised in the income statement
- ✓ Net Result from FI at FV through P&L will also no longer contain fair value movement of unit-linked liabilities, valued under IFRS 17 (variable fee approach)
 - Under VFA the evolution of IFRS 17 insurance liabilities, due to the changes in market interest rates should be reported in Insurance finance income and expense (see next slide) and not in FIFV P&L
 - Fair value movement of the underlying unit-linked assets (always IFRS 9) and unit-linked liabilities in Belgium (IFRS 9 investment contracts) will remain to be reported in this line



IFRS 17

Net Interest Income

Insurance revenues before reinsurance

Non-Life

Life

Dividend income

Net Result from FI at FV through profit or loss

Net Fee and Commission Income

Insurance finance income and expense

Net other income

Total income

Operating expenses (excl. directly attr. from insurance)

Total Opex without banking and insurance tax

Total banking and insurance tax

MINUS: Opex allocated to insurance service expenses

Insurance service expenses before reinsurance

Non-Life

Life

Net result from reinsurance contracts held

Impairment

Share in results of assoc. comp & joint ventures

Result before tax

Income tax

Result after tax

✓ Net Fee and Commission Income will change:

- Commissions paid related to insurance contracts are shifted towards 'Insurance service expenses'
- NFCI will still include distribution fees re. unit-linked business in Belgium (reported under IFRS 9)
- ✓ **Insurance finance income and expense (IFIE)** is a new element of total income:
 - Mainly the cost of discount unwinding of the insurance liability (under IFRS 4 included in technical charges). <u>Insurance liability increases as maturity comes closer</u>
 - No longer at guaranteed interest rate (included in technical charges under IFRS 4), but at the locked-in rate (= rate curve applicable at 'origination date of the insurance contract').
 Note that volatility coming from changes in the market rate curves over the reporting period will be recognised in OCI (Other Comprehensive Income – part of Equity)
 - Fair value movement of unit-linked liabilities, valued under IFRS 17 (variable fee approach), with the offsetting impact in FV movement of underlying unit-linked assets still in FIFV P&L
 - IFIE does only include income or expenses related to insurance liabilities that are in scope of IFRS 17. Income or expenses related to financial assets or insurance liabilities which are in scope of IFRS 9 are not included in this line but in the FIFV P&L line

✓ Net other income

 Shift from 'Net realised result from debt. instr. FV through OCI' to 'Net other income' (not IFRS 17 related)



IFRS 17

Net Interest Income

Insurance revenues before reinsurance

Non-Life

Life

Dividend income

Net Result from FI at FV through profit or loss

Net Fee and Commission Income

Insurance finance income and expense

Net other income

Total income

Operating expenses (excl. directly attr. from insurance)

Total Opex without banking and insurance tax

Total banking and insurance tax

MINUS: Opex allocated to insurance service expenses

Insurance service expenses before reinsurance

Non-Life

Life

Net result from reinsurance contracts held

Impairment

Share in results of assoc. comp & joint ventures

Result before tax

Income tax

Result after tax

- ✓ **OPEX-line in the income statement will decline** because major part of OPEX of insurance companies will be included in the reported 'Insurance service expenses'. This part of OPEX allocated to 'Insurance service expenses' is called 'directly attributable costs'.
 - IFRS 17 makes distinction between expenses directly attributable to insurance contracts (costs arising from selling, underwriting the policy for an insurance contract and costs arising for fulfilling the obligations of the in-force contracts such as claim handling costs) and nondirectly attributable costs (e.g. costs of contracts measured at IFRS 9 such as unit-linked contracts of KBC Insurance Belgium, overhead costs etc.)
 - Directly attributable costs are presented in Insurance service expenses, while non-directly attributable costs remain in the Operating expenses line
- ✓ **Insurance service expenses** group different type of expenses:
 - Incurred claims, being the actual claims incurred during the current period
 - Incurred expenses, being the actual expenses incurred during the current period. Mainly OPEX needed to run the insurance business (under IFRS 17 called the directly attributable expenses)
 - Changes of the LIC (liability for incurred claims) related to previous periods
 - Movements of the loss components
 - Paid commissions to the intermediaries for selling insurance contracts (on an amortised basis)

✓ Net result from reinsurance contracts held:

- Shifts below Total income
- Is linked with changed valuation of incurred claims, compared to IFRS 4

✓ P&L will a.o. reflect the difference between:

- Actual claims and expenses incurred in the reported period in Insurance Service Expenses and
- Expected claims and expenses estimated for this period which are released in Insurance Revenues (positive income, expected cashflows) + release of CSM and risk adjustment

New accounting framework Impact at transition **KPIs** ST & LT Guidance Income statement Annex



Annex | Statement of the auditor

"The statutory auditor of KBC Groep NV, PwC Bedrijfsrevisoren BV, has confirmed that, in the context of his statutory audit assignment, and for the purpose of obtaining sufficient appropriate evidence that the 2022 corresponding figures as will be reported in the 2023 quarterly and year-end financial reportings meet the requirements of IFRS 17, he has validated the entries required to convert the previously reported figures into IFRS 17 compliant corresponding figures (i.e. 2022 opening balance, and the 2022 Q1, Q2, Q3 and Q4 IFRS 17 figures) which are reported in this press release."