

# **CREDIT OPINION**

22 December 2023

# **Update**



#### **RATINGS**

### KBC Group N.V.

Domicile	Brussels, Belgium
Long Term CRR	Not Assigned
Long Term Debt	Baa1
Туре	Senior Unsecured - Fgn Curr
Outlook	Positive
Long Term Deposit	Not Assigned

Please see the <u>ratings section</u> at the end of this report for more information. The ratings and outlook shown reflect information as of the publication date.

#### Contacts

Roland Auquier +33.1.5330.3341 VP-Senior Analyst roland.auquier@moodys.com

Mikhail Panasiuk +33.1.5330.3442 Sr Ratings Associate

mikhail.panasiuk@moodys.com

Olivier Panis +33.1.5330.5987 Senior Vice President olivier.panis@moodys.com

Alain Laurin +33.1.5330.1059

Associate Managing Director alain.laurin@moodys.com

### **CLIENT SERVICES**

 Americas
 1-212-553-1653

 Asia Pacific
 852-3551-3077

 Japan
 81-3-5408-4100

 EMEA
 44-20-7772-5454

# KBC Group N.V.

# Semi-annual update

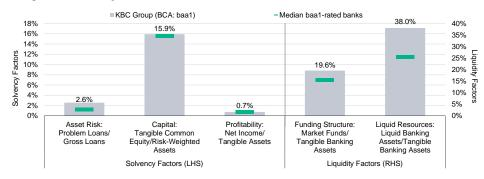
# Summary

<u>KBC Group N.V.</u>'s (KBC; Baa1 positive¹) long-term senior unsecured debt rating reflects <u>KBC Bank N.V.</u>'s (KBC Bank; Aa3 stable, baa1²) Baseline Credit Assessment (BCA) of baa1 and our Advanced Loss Given Failure (LGF) analysis applied to KBC Group.

KBC Bank's baa1 BCA reflects KBC's high solvency, including strong earnings power, supported by its solid presence in Belgium and CEE countries, and diversified businesses, spanning banking activities, insurance and asset management, which have been providing strong growth in fees. We consider KBC's asset quality as sound, although we expect a moderate increase in problem loans in coming quarters due to the knock-on effects of elevated interest rates and core inflation.

KBC Bank's long-term deposit rating and IFIMA's backed senior unsecured debt rating benefit from an extremely low and very low loss-given-failure, respectively, leading to a three-notch and two-notch uplift respectively from the bank's Adjusted BCA. Both ratings also benefit from an additional notch of uplift reflecting our expectation of a moderate probability of government support.

Exhibit 1
Rating Scorecard - Key financial ratios



Data as of Q3 2023 Source: Moody's Investors Service data

# **Credit strengths**

» Strong earnings power, supported by the group's solid presence in Belgium and CEE countries, and diversified business, spanning banking activities, insurance and asset management.

- » High capitalisation.
- » Sound asset quality.
- » Robust liquidity based on a strong core deposit base.

# **Credit challenges**

- » Pressure on loan spreads, especially in Belgium.
- » Problem loans will increase in the coming quarters, as the knock-on effects of elevated interest rates and core inflation will weigh on borrowers' repayment capacity, mainly for large companies' and SMEs' lending.

## **Outlook**

The positive outlook on KBC's long-term issuer and senior unsecured debt ratings and IFIMA's backed senior unsecured debt rating reflects our view that higher interest rates will keep on supporting KBC's net interest income, although some of the benefit will be offset by slower loan growth, pressures on mortgage spreads in Belgium, and further shifts from current accounts and savings accounts to term deposits combined with higher pass-through rates on savings accounts. While the economic slowdown will lead to some deterioration in loan performance, the banks' high capital base and ample provisioning provide a shield against loan losses and asset quality deterioration over the outlook horizon.

The outlook on KBC Bank's long-term deposit ratings is stable, because any further positive pressure on KBC Bank's BCA would be offset by the removal of the government support uplift, given that the long-term deposit rating it is now at par with the sovereign rating of Belgium (Aa3).

## Factors that could lead to an upgrade

- » An upgrade of KBC Bank's BCA could result from sustained profitability gains, whilst containing the rise in asset risks, and increasing capital levels.
- » All things equal, an upgrade of KBC Bank's BCA would result in an upgrade of the long-term ratings of IFIMA and KBC.
- » Conversely, an upgrade of KBC Bank's BCA would not lead to an upgrade of the bank's long-term deposit ratings, which are at par with the Aa3 sovereign rating of Belgium.

### Factors that could lead to a downgrade

- » Although unlikely at present, a downgrade of KBC Bank's BCA could result from a sustained reduction in profitability, should fees and net interest income both materially decline; a prolonged decline in regulatory capital ratios at the bank and group levels below current targets; and a deterioration in asset quality and non-performing loans in particular.
- » A downgrade of KBC Bank's BCA would typically result in a downgrade of the long-term ratings of KBC Bank, IFIMA and KBC.
- » The long-term ratings of KBC Bank, IFIMA and KBC could also be downgraded if there is a significant and sustained decrease in the debt loss-absorption capacity, resulting in a higher expected loss at failure for one or more instrument classes.

This publication does not announce a credit rating action. For any credit ratings referenced in this publication, please see the issuer/deal page on https://ratings.moodys.com for the most updated credit rating action information and rating history.

# **Key indicators**

Exhibit 2

KBC Group N.V. (Consolidated Financials) [1]

	09-23 <sup>2</sup>	12-22 <sup>2</sup>	12-21 <sup>2</sup>	12-20 <sup>2</sup>	12-19 <sup>2</sup>	CAGR/Avg.3
Total Assets (EUR Million)	352,411.0	348,469.0	333,488.0	313,695.0	287,130.0	5.6 <sup>4</sup>
Total Assets (USD Million)	373,115.2	371,902.6	377,877.2	383,823.4	322,302.9	4.04
Tangible Common Equity (EUR Million)	18,362.0	18,624.0	19,648.0	18,139.3	17,160.4	1.84
Tangible Common Equity (USD Million)	19,440.8	19,876.4	22,263.3	22,194.4	19,262.5	0.24
Problem Loans / Gross Loans (%)	2.2	2.2	2.5	3.3	3.5	2.75
Tangible Common Equity / Risk Weighted Assets (%)	15.9	16.9	18.8	17.8	17.3	17.3 <sup>6</sup>
Problem Loans / (Tangible Common Equity + Loan Loss Reserve) (%)	19.3	19.1	18.4	24.8	27.8	21.9 <sup>5</sup>
Net Interest Margin (%)	1.5	1.5	1.3	1.5	1.6	1.5 <sup>5</sup>
PPI / Average RWA (%)	3.5	3.4	3.0	3.1	3.4	3.3 <sup>6</sup>
Net Income / Tangible Assets (%)	0.9	0.7	0.9	0.5	0.9	0.85
Cost / Income Ratio (%)	55.0	56.9	58.7	57.4	56.8	57.0 <sup>5</sup>
Market Funds / Tangible Banking Assets (%)	23.4	19.6	22.5	22.8	21.4	21.9 <sup>5</sup>
Liquid Banking Assets / Tangible Banking Assets (%)	39.3	38.0	38.7	37.2	31.3	36.9 <sup>5</sup>
Gross Loans / Due to Customers (%)	86.1	80.9	81.6	86.3	92.2	85.4 <sup>5</sup>

[-] Further to the publication of our revised methodology in July 2021, only ratios from annual 2020 onwards included in this report reflect the change in analytical treatment of the "high-trigger" Additional Tier 1 instruments. [1] All figures and ratios are adjusted using Moody's standard adjustments. [2] Basel III - fully loaded or transitional phase-in; IFRS. [3] May include rounding differences because of the scale of reported amounts. [4] Compound annual growth rate (%) based on the periods for the latest accounting regime. [5] Simple average of periods for the latest accounting regime. [6] Simple average of Basel III periods.

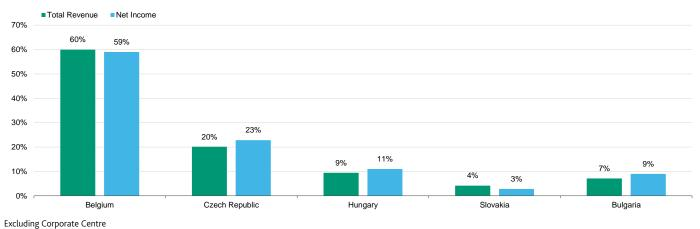
Sources: Moody's Investors Service and company filings

#### **Profile**

Source: KBC Group

KBC Group N.V. (KBC) is a leading bank insurance group based in Belgium. It comprises a large universal bank (KBC Bank), active in Belgium (as of Q3 2023, 60% of consolidated total revenue or 59% of net profit), several CEE countries (namely the Czech Republic, Slovakia, Hungary and Bulgaria, together accounting for 41% of total revenue or 46% of net income, as of Q3 2023). KBC runs also insurance activities through its subsidiary KBC Insurance N.V., active in life and non-life activities in the same markets - accounting for around 26% of the group's net profit.

Exhibit 3
CEE accounts for over one-third of the group's consolidated total revenue Breakdown of Total Revenue and Net Income by market, Q3 2023



In Belgium, KBC reported market shares of around 20% in loans and deposits and 28% in investment funds as of year-end 2022. In CEE, the bank reported loan and deposit market shares of 21% in the Czech Republic, 11% in Hungary, 12% in Slovakia and 19% in Bulgaria (following the acquisition of Raiffeisenbank (Bulgaria) EAD in 2022).

In Ireland, which used to be a core market for the group since 2017, KBC disposed of substantially all of the nonperforming mortgage loan portfolio of KBC Bank Ireland in February 2022. In February 2023 KBC sold substantially all of KBC Bank Ireland's performing loan assets and its deposit book to <u>Bank of Ireland Group plc</u> (BOI, A3 stable<sup>3</sup>), the holding company of <u>Bank of Ireland</u> (A1/A1 stable, baa1<sup>4</sup>). The finalisation of this deal has ultimately led to KBC withdrawing from the Irish market.

On 30 July 2021 KBC completed the acquisition of NN's Bulgarian pension and life insurance business to expand its cross-selling opportunities and gain scale in the Bulgarian market. On 7 July 2022 the group finalised its acquisition of 100% of the shares of Raiffeisenbank (Bulgaria) EAD<sup>5</sup> (RBB) subsequently known as KBC Bank Bulgaria EAD (KBC-BB) from Raiffeisen Bank International AG(RBI, bank deposits/senior unsecured: A1/A1 stable, Adjusted BCA: baa2) - RBB started being consolidated in the Q3 2022 financials. On 10 April 2023, KBC-BB was legally merged with KBC's (earlier acquired) Bulgarian subsidiary United Bulgarian Bank AD (UBB). As part of this transaction, KBC-BB was incorporated into UBB and no longer exists as a separate legal entity. KBC considers Bulgaria as one of its core markets, UBB alone being the largest bank with an 19.7% market share in assets as of September 2023.

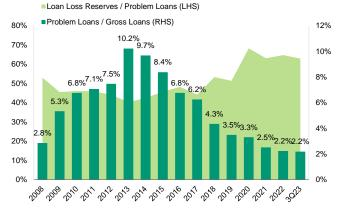
Please click on the following links for further information on Belgium's banking system outlook and Belgium's Macro Profile.

### **Detailed credit considerations**

# Asset quality has been improving in KBC Bank's core markets, yet the trend is likely to be slightly reversed due to rising macroeconomic pressures in its core markets

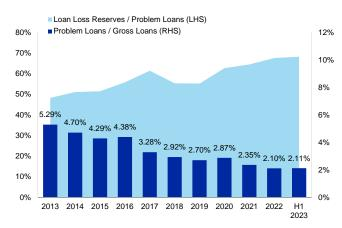
We view KBC's asset quality as sound, with a low nonperforming loan (NPL) ratio of 2.2% as of September 2023, and conservative provisioning policy. The withdrawal from the Irish market has significantly de-risked KBC's balance sheet given the high proportion of legacy impaired loans in the Irish loan book, lowering the NPL ratio closer to peers' level<sup>6</sup> (from the peak of 10.2% reached in 2013, see exhibit below). We also consider that pockets of risk in the domestic portfolio have remained contained, as the bank maintained prudent credit standards on mortgage origination in Belgium, in line with stricter rules introduced by the National Bank of Belgium on indebtedness and leverage since 2019. Loan loss reserves level have been steadily increasing, and, as of September 2023, the coverage ratio stood at 62.9%, up from 51.3% as of at year-end 2019.

Exhibit 4
KBC's loan book quality has been steadily improving after the NPL peak of 2013...
KBC's asset quality metrics



Source: Moody's Investors Service data

Exhibit 5
... closer to Belgian peers' level
Belgian banks' consolidated asset quality metrics

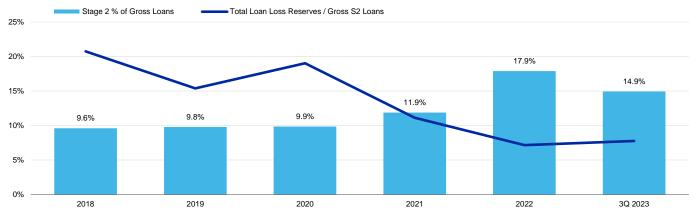


Source: Moody's Investors Service data

We still expect a moderate asset quality deterioration in coming quarters due to the knock-on effects of subdued economic growth. This could have a bearing on clients most exposed to inflation risks, while KBC's is exposed to industry concentration in volatile sectors, including commercial real estate and construction. We consider that a significant portion of KBC's loan book is highly exposed to recently emerging risks (such as high inflation and interest rates). It results in a material proportion of loans classified as Stage 2 (Stage 2 loans amounted to 14.9% of total outstanding loans at end-September 2023, down from 17.9% at year-end 2022, but still substantially higher than the Euro-area average of 9.5% as of June 2023). Moody's however notes that such a high proportion of

Stage 2 loans results from collective transfers linked to the newly emerging risks, but that so far no deterioration in the portfolios has been observed. KBC has set aside a reserve for such risks - total outstanding ECL for geopolitical and emerging risks stood at €291 million at end September 2023, down from €429 million at YE 2022. In the Belgian retail segment, Moody's expects the impact of rising interest rates on borrowers' repayment capacity to be less abrupt than in its other markets, given that (i) the majority of KBC's domestic mortgages carry fixed interest rates, (ii) there are limits on the maximum interest rate hikes that Belgian banks are allowed to pass on to mortgage borrowers with variable-rate loans, (iii) wages in Belgium are automatically indexed to inflation, which stabilises household purchasing power.

Exhibit 6
Stage 2 loans and coverage ratios have deteriorated due to collective shifts
Stage 2 asset quality metrics



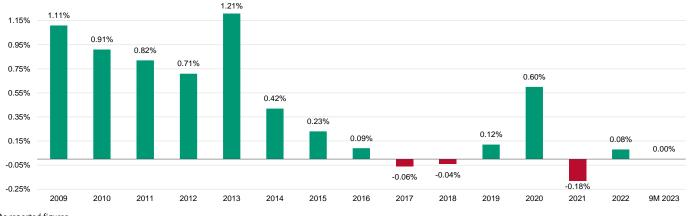
Source: Moody's Investors Service data

KBC Group's cost of risk in the first nine months of 2023 was a net release of €11 million (0 basis points). The minimal cost of risk was supported by steady releases of the ECL buffer, against the backdrop of improved micro- and macroeconomic indicators. We expect cost of risk to normalise in 2024, at a higher level than in 2021 and in 2022, albeit remaining below the 30-40 bps historical average levels, given that KBC held €291 million (circa 16 bps) of forward-looking provisions for geopolitical and emerging risks as of September 2023.

Exhibit 7

Loan-loss provisions remained at historic lows at end-September 2023 following a surge in 2020

Loan-loss provisions/average loan portfolio (percentage)



As reported figures Source: KBC Group

Our Asset Risk score of baa2, two notches below the historical score of a3, reflects our expectation of a moderate increase in problem loans in the coming quarters, and KBC's loan book's high exposure to newly emerging risks.

### The group's capitalisation is strong ahead of Basel IV implementation

KBC Group reported a fully loaded Common Equity Tier 1 (CET1) capital ratio of 14.6% at end-September 2023, well above the fully loaded regulatory requirement of 10.92%, and a material decrease from end-year 2022 (15.3%). The decrease was driven by (i) distribution, on top of the €1.3 billion already paid as the dividend for 2022, of another €1.3 billion euros of surplus capital in the form of a share buyback, in line with the capital deployment plan announced for full-year 2022, and (ii) a risk-weighted assets (RWA) addon of approximately €8.2 billion in the third quarter of 2023, following model reviews by the ECB for predominantly KBC's Belgian corporate and SME credit portfolio.

Until the Basel IV deployment, at which point the capital distribution plan will be updated, the bank has a payout ratio policy of at least 50% of its annual consolidated profit. In addition, following the announcement of each annual financial result, the board of directors has discretion over the decision to distribute excess capital, i.e. above 15% CET1 fully-loaded ratio.

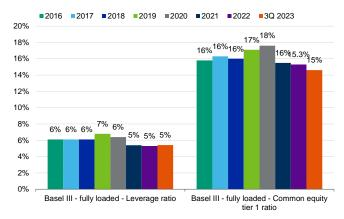
With the full impact of the Basel IV rules implementation expected between 2025 and 2033, the associated increase in RWA will be progressive. Given the €4.5 billion frontloading already included within the €8.2 billion add-on in relation to the ECB decision for predominantly KBC's Belgian corporate & SME portfolios, the impact on RWAs of the first-time application in 2025 is estimated to be limited to €2.5 billion (i.e. a 31 bps impact on the CET1 ratio, based on September 2023 figures), while a further fully loaded impact of €3.5 billion is expected by 2033.

Given KBC's strong earnings generation (we estimate KBC's capital generation at over 200bps per annum), and the €2 billion RWA release expected in Q4 2023 as a result of model simplification, we expect such limited expected RWA inflation to be manageable, and thus KBC's capital levels to remain above their target over the medium term. We view KBC's capital buffer as providing a strong risk absorption capacity, while allowing for some potential further bolt-on acquisitions in the future.

The group's CET1 ratio is calculated under the so-called Danish compromise<sup>ℤ</sup>, which is based on the computation of risk-weighted assets (RWA) pertaining to the bank's exposures to KBC Insurance N.V., calculated as the book value of KBC Insurance multiplied by 370%.

Exhibit 8

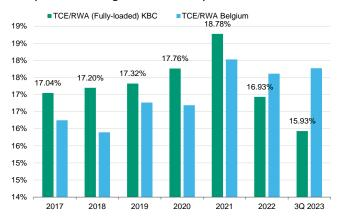
Capitalisation of KBC is solid...



Source: Moody's Investors Service data

# Exhibit 9 ... temporarily plunging below the levels observed within the domestic banking sector

KBC capitalisation vs Belgian consolidated capitalisation data



Source: Moody's Investors Service data

KBC Group already complies with its minimum requirement for own funds and eligible liabilities (MREL), with the available MREL buffer including KBC Bank's eligible senior debt, which will gradually mature and be replaced by senior unsecured debt issued by KBC Group. A new target of 28.30% of RWAs was communicated to KBC group by the Single Resolution Board (SRB), which will need to be achieved by 1 January 2024. KBC Group's MREL/RWAs ratio stood at 30.2% as of the end of September 2023. Leverage ratio exposure measure (LRE) stood at 10.1% as of September 2023, compared to a requirement of 7.38%.

The Capital score is a1, in line with the historical score, reflecting our opinion that the capitalization is a relative strength for the bank, given KBC's distribution of surplus capital policy, strong capital generation ability and limited expected remaining RWA inflation.

# Underpinned by diversification and rising interest rates, earnings generation capacity will remain strong despite high operating expenses

KBC has strong earnings power, supported by its solid presence in Belgium and CEE countries, and diversified businesses, spanning banking activities, insurance and asset management, which have been providing strong growth in fees. KBC has thus far delivered on its strategic plan's objectives, aiming to gain market shares in its core markets and developing its highly integrated bancassurance model in Belgium and Czech Republic. KBC's ambition to achieve sizable presence in Slovakia, Hungary and Bulgaria through organic growth and acquisitions is also on track.

We consider KBC's profitability to be superior to that of most European peers, as evidenced by its net income to tangible assets ratio of 0.89% as of September 2023 versus 0.66% for Euro Area as of June 2023 (based on Moody's data, see below exhibit).

Exhibit 10
After the dip in 2020, KBC has almost recovered to its pre-pandemic level of ROA
Net Income/Tangible Assets

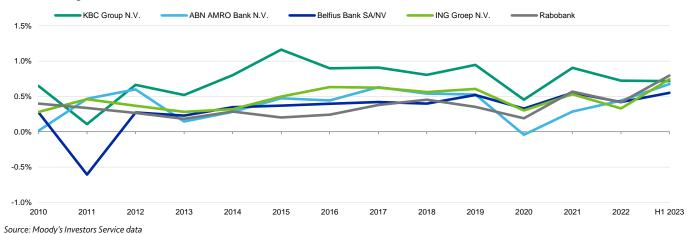
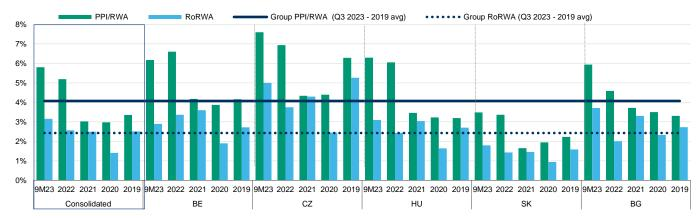


Exhibit 11
Risk-adjusted returns in Slovakia are still lagging other geographies



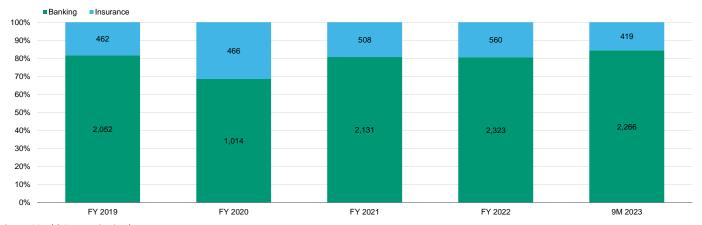
KBC Bank Bulgaria was consolidated starting 3Q 2022. Source: Moody's Investors Service data, KBC reports

Over the past five years, on average NII represented some 60% of consolidated revenue streams, while net fees and commissions accounted for 23%, and revenue attributed to life and non-life insurance amounted to approximately 10%. Insurance income proves

more resilient in times of economic downturn, partly offsetting more volatile businesses or interest rate changes, which underlines the benefits of diversification.

Exhibit 12

Over 20% of the consolidated net profit originates from the insurance business of the group Breakdown of KBC's net income, in € millions and percentage of net income

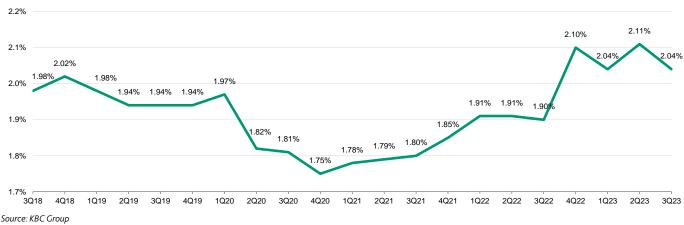


Source: Moody's Investors Service data

KBC's reported net interest income of €1.4 billion in Q3 2023, up 7% year on year, benefitting from higher reinvestment yields in all core markets, and the continued loan growth (+2% volume growth on an organic basis<sup>8</sup>), despite pressures on mortgage spreads in almost all countries, and the ceasing of negative interest rates on corporate and SME accounts in Q3 2022. In Q3 2023, the reported net interest margin reached 2.04%, up by 14 basis points year-on-year.

KBC lowered its net interest income guidance for 2023FY from €5.6bn to €5.4bn due to (i) the outflow linked to the state notes issuance in Belgium (-€5.7bn of lost deposits), (ii) the negative impact of the ongoing shift to term deposits<sup>9</sup>, 3) higher cost on minimum required reserves held with central banks.

Exhibit 13
NIM has recently been boosted by increasing interest rates
KBC Group's NIM (percentage of loans to customers)

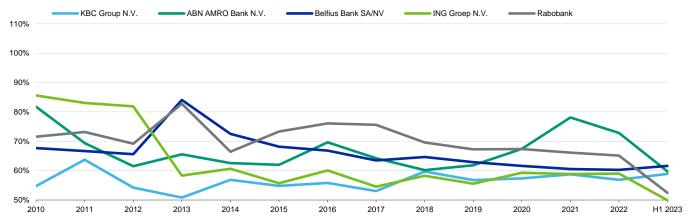


KBC's operating expenses increased by 7% year-on-year due to the consolidation of Raiffeisenbank Bulgaria (KBC BB), the impact of wage indexation in Belgium and higher other operating expenses. Banking & insurance taxes increased by 3.2% YoY (9M) due to the windfall tax in Hungary and to payments in Bulgaria (because of the acquisition of Raiffeisenbank Bulgaria). Total bank and insurance

taxes (including SRF contribution) are expected to increase by 7% yoy to €693m in FY2023 (from €646m in 2022), but to decrease in 2024.

In terms of efficiency, KBC compares favourably to most of its Benelux-based peers (see below exhibit). The transition, since November 2020, to a digital-first distribution model, putting a new virtual customer assistant at the centre of its strategy, is starting to bear fruit. We also consider that our expectation of a receding inflation in Belgium in 2024 will favourably impact operating expenses given the wage indexation mechanism in the country. KBC also expects synergies from the recent acquisitions of OTP in Slovakia and RBI Bulgaria to have a positive effect on costs.

Exhibit 14
KBC compares favourably to its Benelux peers in terms of cost efficiency
Cost/Income Ratio



Source: Moody's Investors Service data

Our assigned Profitability score of baa2 reflects KBC's strong earnings diversification and generation capacity, together with our expectation that net interest income in 2024 will still be supported by increasing reinvestment yields, which will offset headwinds stemming from (i) the deposit outflow following the September 2023 Belgian State Note emission, (ii) further shifts from current accounts and savings accounts to term deposits, (iii) higher pass-through rates on savings accounts, and (iv) higher costs on minimum required reserves.

### Liquidity is robust, because of a strong core deposit base

KBC Group's funding profile is solid because of its strong core deposit base. Customer deposits are the bank's main funding source, accounting for around 60% of its balance sheet over the past years. KBC Group has a structural liquidity excess, which is reflected in its loan-to-deposit ratio of 86% as of September 2023. This favourable consolidated loan-to-deposit ratio is supported by strong funding positions in each of KBC Bank's core markets. Overall, the bank's liquidity continues to improve, because of an increase in deposits in its core markets. We also positively view the longer-term structure of the bank's wholesale funding following the issuance of covered bonds under new domestic legislation. As of December-end 2022, circa 5% of total assets were entered in the cover asset register of the covered bond programme, which leaves quite some headroom for funding through this instrument (KBC can use up to 12.5% of its assets for the issuance of covered bonds), should the need arise.

At the end of August 2023, the Kingdom of Belgium issued a State Note with a tenor of 1 year, which, according to the NBB, was done in the context of the slow transmission of higher interest rates offered by Belgian banks to retail savers. Retail investor demand was substantial, with more than 500 000 savers signing up and €21.9 billion raised. For KBC, this led to a sizeable outflow of funds (€5.7 billion; i.e. circa 2% of its core deposit base), while the loss of cheap deposit funding led to a €22 million negative impact on net interest income in Q3 2023 (and is expected to be €139 million in 2024). While we do not expect the full amount of the outflow to be returned to KBC once the State bond matures, we view the issuance of another State Note with the same maturity, in turn leading to another substantial deposit outflow, as unlikely, given the now fast-increasing pass-through rates on savings account in Belgium. We thus view the impact of such a one-off deposit outflow as manageable, given the bank's strong liquidity position.

The bank indeed holds a comfortable buffer of high-quality liquid assets, amounting to €100 billion as of September 2023, out of which €50 billion consists of LCR eligible bonds. Given the sharp rise in market interest rates in 2022 and 2023, the market value of KBC's bond portfolio, which is recognized at amortised cost, was significantly below its accounting value at end March 2023, translating into an unrealized loss of €3.7 billion, i.e. 3.4% of risk-weighted assets and 21% of its CET1 capital. While the valuation gap on KBC's securities was more material than at European peers, that have mostly recognized such losses in their regulatory capital ratios, we considered that such losses were very unlikely to be crystallized for liquidity purposes. KBC's deposit franchise is strong, with 81% of total customer deposits consisting of more stable retail and SME clients, and we view KBC's Liquidity Coverage Ratio (LCR) of 157% as ample, with liquidity reserves that include €51 billion of cash at central banks and its large portfolio of securities it can use as collateral to access further liquidity without crystallizing unrealized losses.

We reflect the aforementioned factors in a Combined Liquidity score of baa1.

### **ESG** considerations

KBC Bank N.V.'s ESG credit impact score is CIS-2





Source: Moody's Investors Service

KBC's CIS-2 indicates that ESG considerations do not have a material impact on the current rating.

Exhibit 16
ESG issuer profile scores



Source: Moody's Investors Service

### **Environmental**

KBC faces moderate environmental risks primarily because of its portfolio exposure to carbon transition risk. In line with its peers, KBC is exposed to mounting business risks and stakeholder pressure to meet more demanding carbon transition targets. KBC is actively engaged in further developing its climate risk management and reporting frameworks, and optimizing its loan portfolio toward less carbon-intensive assets.

### **Social**

10

KBC faces high industrywide social risks related to regulatory risk, litigation exposure and high compliance standards. The Belgian supervisor's focus on mis-selling and misrepresentation may have negative implications, which are mitigated by internal policies and

procedures. KBC's high cyber and personal data risks are mitigated by technology solutions and organizational measures to prevent data breaches.

### Governance

KBC has solid corporate governance practices and prudent financial policies, commensurate with its universal banking model. KBC operates in multiple jurisdictions, mainly in Central and Eastern Europe, which entails governance and risk management challenges. The group has not recorded significant failures in its risk management and controls in recent years.

ESG Issuer Profile Scores and Credit Impact Scores for the rated entity/transaction are available on Moodys.com. In order to view the latest scores, please click here to go to the landing page for the entity/transaction on MDC and view the ESG Scores section.

# Support and structural considerations

## Loss Given Failure (LGF) analysis

KBC Bank (together with its parent KBC Group) is subject to the EU Bank Recovery and Resolution Directive, which we consider an operational resolution regime. We assume a residual tangible common equity of 3% and post-failure losses of 8% of tangible banking assets, a 25% run-off in junior wholesale deposits, a 5% run-off in preferred deposits and a proportion of 26% of deposits as junior, and assign a 25% probability of deposits being preferred to senior unsecured debt. These assumptions are in line with our standard assumptions.

- » Our LGF analysis indicates an extremely low loss given failure for KBC Bank's deposits and a very low loss given failure for the issuing entity IFIMA's senior unsecured debt, leading us to assign a three- and two-notch uplifts, respectively, above the bank's Adjusted BCA.
- » Our LGF analysis indicates a moderate loss given failure for KBC Group's long-term senior unsecured debt, leading to no uplift from the bank's Adjusted BCA.
- » Our LGF analysis indicates a high loss given failure for subordinated debt and junior debt classes, leading us to adjust these instruments' ratings down by one notch from KBC Bank's Adjusted BCA. This is driven by the small volume of debt and limited protection from more subordinated instruments and residual equity. We also incorporate an additional two-notch negative adjustment for preference share instruments, reflecting the risk of a suspension of coupon payments ahead of the point of non-viability.

Considering the bank's overseas subsidiaries, we view that group-wide resolutions will be coordinated in a unified manner for entities required to issue internal loss absorbing capital in jurisdictions that have an operational resolution regime for banks, leading to a likely transfer of losses from subsidiaries to parents at the point of failure. In the case of KBC, we include the tangible banking assets of its subsidiaries Ceskoslovenska Obchodni Banka, a.s.(CSOB), Ceskoslovenska obchodna banka (Slovakia), Kereskedelmi & Hitel Bank Rt. and KBC Ireland in the resolution perimeter of KBC Group designated as the single point of entry for the group resolution. KBC's withdrawal from the Irish market in early 2023 leads us to exclude the tangible banking assets of KBC Bank Ireland PLC from the resolution perimeter, which does not affect the level of uplift.

Under our Advanced forward-looking LGF analysis, given the volume of cash and equivalents (€42.4 billion as of September 2023, compared to €51.4 billion as of December 2022,), we estimate that the entirety of KBC's TLTRO remaining drawdowns are redeposited at the ECB (€2.6 billion) and therefore are deducted from the projected bank's tangible banking assets, thereby reducing the temporary inflationary impact of TLTRO on the bank's balance-sheet. We assume that the portion of borrowed funds re-deposited at the ECB will be running off by 2024. This adjustment does not result in a change in ratings uplift.

### **Government support considerations**

11

There is a moderate likelihood of government support for KBC Bank's deposits and IFIMA's senior debt in the event of failure, resulting in one notch of additional uplift for these instruments' ratings. This probability reflects the bank's systemic importance in Belgium, given its significant share of retail and corporate deposits in the country. On the contrary, KBC Group's senior unsecured debt, which is structurally subordinated to KBC Bank's deposits and debt, is assigned a low probability of government support, leading to no uplift from the Adjusted BCA.

### **Counterparty Risk Ratings (CRRs)**

### KBC Bank's CRRs are Aa3/Prime-1

KBC Bank's CRR, benefits from three notches of uplift from the Adjusted BCA of baa1, based on the level of subordination to CRR liabilities in the bank's balance sheet and assuming a nominal volume of such liabilities. The CRR also benefits from one notch of government support uplift, in line with our support assumptions on deposits and senior unsecured debt.

## Counterparty Risk (CR) Assessment

### KBC Bank's CR Assessment is Aa3(cr)/Prime-1(cr)

The CR Assessment includes three notches of uplift relative to the Adjusted BCA of baa1, based on the buffer against default provided to the senior obligations represented by the CR Assessment by subordinated instruments and one notch of government support uplift. The main difference with our Advanced LGF approach used to determine instrument ratings is that the CR Assessment captures the probability of default on certain senior obligations, rather than expected loss; therefore, we focus purely on subordination and take no account of the volume of the instrument class.

### **About Moody's Bank Scorecard**

12

Our scorecard is designed to capture, express and explain in summary form our Rating Committee's judgement. When read in conjunction with our research, a fulsome presentation of our judgement is expressed. As a result, the output of our scorecard may materially differ from that suggested by raw data alone (though it has been calibrated to avoid the frequent need for strong divergence). The scorecard output and the individual scores are discussed in rating committees and may be adjusted up or down to reflect conditions specific to each rated entity.

# Rating methodology and scorecard factors

Ex	hil	bit	17

13

KBC Group N.V.

Macro Factors									
Weighted Macro Profile	Strong	100%							
Factor		Historic Ratio	Initial Score	Expected Trend	Assigned Score	Key dri	ver #1	Key dri	ver #2
Solvency									
Asset Risk									
Problem Loans / Gross Loans		2.7%	a3	1	baa2	Expecte	d trend	Unseaso	ned risk
Capital									
Tangible Common Equity / Risk Weighted A (Basel III - fully loaded)	Assets	16.9%	aa3	$\downarrow$	a1	Expecte	d trend		
Profitability									
Net Income / Tangible Assets		0.7%	baa3	<u> </u>	baa2	Earnings	quality	Expecte	d trend
Combined Solvency Score			a3		a3				
Liquidity									
Funding Structure									
Market Funds / Tangible Banking Assets		19.6%	baa1	$\leftrightarrow$	baa1	Deposit	quality		
Liquid Resources				. ,					
Liquid Banking Assets / Tangible Banking As	sets	38.0%	a2	$\downarrow$	a3	Expecte	d trend	Stock of lie	quid assets
Combined Liquidity Score			a3	•	baa1	•			<u>'</u>
Financial Profile			u		a3				
Qualitative Adjustments					Adjustment				
Business Diversification					0				
Opacity and Complexity					0				
Corporate Behavior					0				
Total Qualitative Adjustments					0				
Sovereign or Affiliate constraint					Aa3				
BCA Scorecard-indicated Outcome - Range	<u> </u>								
Assigned BCA	baa1								
Affiliate Support notching					0				
Adjusted BCA					baa1				
Balance Sheet			(EUR	scope Million)	% in-scope	at-fa (EUR M	1illion)	% at-1	
Other liabilities				,604	10.3%	53,4		18.	5%
Deposits				3,729	81.1%	209,		72.	
Preferred deposits				2,959	60.0%	164			0%
Junior deposits				),770	21.1%	45,		15.	
Senior unsecured bank debt				174	0.1%	17		0.1	
Senior unsecured holding company debt				,805	4.4%	12,8		4.4	
Dated subordinated holding company debt				685	0.6%	1,6		0.6	
Preference shares(holding company)				500	0.5%	1,500			5%
Equity				644	3.0%	8,6			)%
Total Tangible Banking Assets				8,141	100.0%	288		100	
Debt Class		waterfall		waterfall	Notching	LGF		Additional	
	strumen		Instrumer		De Jure De Fac		LGF	Notching	_
				- ordination		Guidance	notching		Assessment
sul	oordinatio	on s	ubordinati	ion		vs. Adjusted			
Counterparty Risk Rating	24.4%	24.4%	24.4%	24.4%	3 3	<b>BCA</b> 3	3	0	a1
Counterparty Risk Assessment	24.4%	24.4%	24.4%	24.4%	3 3	3	3	0	a1 (cr)
Deposits	24.4%	8.5%	24.4%	8.6%	3 3	3	3	0	a1 (CI)
Senior unsecured bank debt	24.4%	8.5%	8.6%	8.5%	3 1	2	2	0	a1
Senior unsecured holding company debt	8.5%	4.1%	8.5%	4.1%	0 0	0	0	0	baa1
Serior unsecured holding company debt	0.570	4.170	0.570	4.170	0 0	U	U	U	vadi

Dated subordinated bank debt	4.1%	3.5%	4.1%	3.5%	-1	-1	-1	-1	0	baa2
Dated subordinated holding company	4.1%	3.5%	4.1%	3.5%	-1	-1	-1	-1	0	baa2
debt										
Holding company non-cumulative	3.5%	3.0%	3.5%	3.0%	-1	-1	-1	-1	-2	ba1
preference shares										

Instrument Class	Loss Given Failure notching	Additional notching	Preliminary Rating Assessment	Government Support notching	Local Currency Rating	Foreign Currency Rating
Counterparty Risk Rating	3	0	a1	1	Aa3	Aa3
Counterparty Risk Assessment	3	0	a1 (cr)	1	Aa3(cr)	
Deposits	3	0	a1	1	Aa3	Aa3
Senior unsecured bank debt	2	0	a2	1	A1	A1
Senior unsecured holding company debt	0	0	baa1	0	Baa1	Baa1
Dated subordinated bank debt	-1	0	baa2	0	Baa2	Baa2
Dated subordinated holding company debt	-1	0	baa2	0	Baa2	(P)Baa2
Holding company non-cumulative preference shares	-1	-2	ba1	0	Ba1 (hyb)	

<sup>[1]</sup> Where dashes are shown for a particular factor (or sub-factor), the score is based on non-public information. Source: Moody's Investors Service

# **Ratings**

Exhibit 18

Category	Moody's Rating
KBC GROUP N.V.	
Outlook	Positive
Deposit Note/CD Program -Dom Curr	/P-2
Issuer Rating	Baa1
Senior Unsecured	Baa1
Subordinate -Dom Curr	Baa2
Pref. Stock Non-cumulative -Dom Curr	Ba1 (hyb)
ST Issuer Rating	P-2
Other Short Term	(P)P-2
CESKOSLOVENSKA OBCHODNI BANKA, A.S.	
Outlook	Stable
Counterparty Risk Rating	Aa3/P-1
Bank Deposits	A1/P-1
Baseline Credit Assessment	a3
Adjusted Baseline Credit Assessment	a3
Counterparty Risk Assessment	Aa3(cr)/P-1(cr)
KERESKEDELMI & HITEL BANK RT.	
Outlook	Stable
Counterparty Risk Rating	A3/P-2
Bank Deposits	A3/P-2
Baseline Credit Assessment	ba1
Adjusted Baseline Credit Assessment	baa3
Counterparty Risk Assessment	Baa1(cr)/P-2(cr)
KBC IFIMA S.A.	
Outlook	Positive
Bkd Senior Unsecured	A1
Bkd Subordinate	Baa2
Bkd Other Short Term -Dom Curr	(P)P-1
KBC BANK N.V.	
Outlook	Stable
Counterparty Risk Rating	Aa3/P-1
Bank Deposits	Aa3/P-1
Baseline Credit Assessment	baa1
Adjusted Baseline Credit Assessment	baa1
Counterparty Risk Assessment	Aa3(cr)/P-1(cr)
CESKOSLOVENSKA OBCHODNA BANKA	
(SLOVAKIA)	
Outlook	Stable
Counterparty Risk Rating -Dom Curr	A1/P-1
Bank Deposits	A2/P-1
Baseline Credit Assessment	baa3
Adjusted Baseline Credit Assessment	baa1
Counterparty Risk Assessment	A1(cr)/P-1(cr)
Issuer Rating	A3
Source: Moody's Investors Service	

Source: Moody's Investors Service

15

### **Endnotes**

- 1 The rating shown is KBC Group's senior unsecured debt rating.
- 2 The ratings shown are KBC Bank's deposit rating and Baseline Credit Assessment.
- 3 The rating shown is Bank of Ireland Group plc's senior unsecured debt rating.
- 4 The ratings shown are the Bank of Ireland's long-term deposit rating, senior unsecured debt rating and Baseline Credit Assessment.
- 5 The deal also included Raiffeisenbank Bulgaria's fully owned subsidiaries Raiffeisen Leasing Bulgaria, Raiffeisen Asset Management (Bulgaria), Raiffeisen Insurance Broker and Raiffeisen Service.
- 6 Moody's consolidated data indicates an NPL ratio of 2.1% for the Belgian banking system as of H1 2023.
- 7 The fully loaded CET1 ratio under the deduction method was 14.55% as of September-end 2023.
- 8 Excluding scope changes and FX effects.
- 9 Over 9M 2023, KBC reported an outflow of -€13.4bn of current accounts and an inflow of +€14.1bn of term deposits.
- 10 Total gross loans and advances to customers divided by deposits from customers (excluding non-convertible bonds and subordinated liabilities).

FINANCIAL INSTITUTIONS MOODY'S INVESTORS SERVICE

© 2023 Moody's Corporation, Moody's Investors Service, Inc., Moody's Analytics, Inc. and/or their licensors and affiliates (collectively, "MOODY'S"). All rights reserved. CREDIT RATINGS ISSUED BY MOODY'S CREDIT RATINGS AFFILIATES ARE THEIR CURRENT OPINIONS OF THE RELATIVE FUTURE CREDIT RISK OF ENTITIES, CREDIT COMMITMENTS, OR DEBT OR DEBT-LIKE SECURITIES, AND MATERIALS, PRODUCTS, SERVICES AND INFORMATION PUBLISHED BY MOODY'S (COLLECTIVELY, "PUBLICATIONS") MAY INCLUDE SUCH CURRENT OPINIONS. MOODY'S DEFINES CREDIT RISK AS THE RISK THAT AN ENTITY MAY NOT MEET ITS CONTRACTUAL FINANCIAL OBLIGATIONS AS THEY COME DUE AND ANY ESTIMATED FINANCIAL LOSS IN THE EVENT OF DEFAULT OR IMPAIRMENT. SEE APPLICABLE MOODY'S RATING SYMBOLS AND DEFINITIONS PUBLICATION FOR INFORMATION ON THE TYPES OF CONTRACTUAL FINANCIAL OBLIGATIONS ADDRESSED BY MOODY'S CREDIT RATINGS. CREDIT RATINGS DO NOT ADDRESS ANY OTHER RISK, INCLUDING BUT NOT LIMITED TO: LIQUIDITY RISK, MARKET VALUE RISK, OR PRICE VOLATILITY. CREDIT RATINGS, NON-CREDIT ASSESSMENTS ("ASSESSMENTS"), AND OTHER OPINIONS INCLUDED IN MOODY'S PUBLICATIONS ARE NOT STATEMENTS OF CURRENT OR HISTORICAL FACT. MOODY'S PUBLICATIONS MAY ALSO INCLUDE QUANTITATIVE MODEL-BASED ESTIMATES OF CREDIT RISK AND RELATED OPINIONS OR COMMENTARY PUBLISHED BY MOODY'S ANALYTICS, INC. AND/OR ITS AFFILIATES, MOODY'S CREDIT RATINGS, ASSESSMENTS, OTHER OPINIONS AND PUBLICATIONS DO NOT CONSTITUTE OR PROVIDE INVESTMENT OR FINANCIAL ADVICE, AND MOODY'S CREDIT RATINGS, ASSESSMENTS, OTHER OPINIONS AND PUBLICATIONS ARE NOT AND DO NOT PROVIDE RECOMMENDATIONS TO PURCHASE, SELL, OR HOLD PARTICULAR SECURITIES. MOODY'S CREDIT RATINGS, ASSESSMENTS, OTHER OPINIONS AND PUBLICATIONS DO NOT COMMENT ON THE SUITABILITY OF AN INVESTMENT FOR ANY PARTICULAR INVESTOR. MOODY'S ISSUES ITS CREDIT RATINGS, ASSESSMENTS AND OTHER OPINIONS AND PUBLISHES ITS PUBLICATIONS WITH THE EXPECTATION AND UNDERSTANDING THAT EACH INVESTOR WILL. WITH DUE CARE. MAKE ITS OWN STUDY AND EVALUATION OF EACH SECURITY THAT IS UNDER CONSIDERATION FOR PURCHASE. HOLDING, OR SALE,

MOODY'S CREDIT RATINGS, ASSESSMENTS, OTHER OPINIONS, AND PUBLICATIONS ARE NOT INTENDED FOR USE BY RETAIL INVESTORS AND IT WOULD BE RECKLESS AND INAPPROPRIATE FOR RETAIL INVESTORS TO USE MOODY'S CREDIT RATINGS, ASSESSMENTS, OTHER OPINIONS OR PUBLICATIONS WHEN MAKING AN INVESTMENT DECISION. IF IN DOUBT YOU SHOULD CONTACT YOUR FINANCIAL OR OTHER PROFESSIONAL ADVISER.

ALL INFORMATION CONTAINED HEREIN IS PROTECTED BY LAW, INCLUDING BUT NOT LIMITED TO, COPYRIGHT LAW, AND NONE OF SUCH INFORMATION MAY BE COPIED OR OTHERWISE REPRODUCED, REPACKAGED, FURTHER TRANSMITTED, TRANSFERRED, DISSEMINATED, REDISTRIBUTED OR RESOLD, OR STORED FOR SUBSEQUENT USE FOR ANY SUCH PURPOSE, IN WHOLE OR IN PART, IN ANY FORM OR MANNER OR BY ANY MEANS WHATSOEVER, BY ANY PERSON WITHOUT MOODY'S PRIOR WRITTEN

MOODY'S CREDIT RATINGS, ASSESSMENTS, OTHER OPINIONS AND PUBLICATIONS ARE NOT INTENDED FOR USE BY ANY PERSON AS A BENCHMARK AS THAT TERM IS DEFINED FOR REGULATORY PURPOSES AND MUST NOT BE USED IN ANY WAY THAT COULD RESULT IN THEM BEING CONSIDERED A BENCHMARK.

All information contained herein is obtained by MOODY'S from sources believed by it to be accurate and reliable. Because of the possibility of human or mechanical error as well as other factors, however, all information contained herein is provided "AS IS" without warranty of any kind. MOODY'S adopts all necessary measures so that the information it uses in assigning a credit rating is of sufficient quality and from sources MOODY'S considers to be reliable including, when appropriate, independent third-party sources. However, MOODY'S is not an auditor and cannot in every instance independently verify or validate information received in the credit rating process or in preparing its Publications. To the extent permitted by law, MOODY'S and its directors, officers, employees, agents, representatives, licensors and suppliers disclaim liability to any person or entity for any indirect, special, consequential, or incidental losses or damages whatsoever arising from or in connection with the information contained herein or the use of or inability to use any such information, even if MOODY'S or any of its directors, officers, employees, agents, representatives, licensors or suppliers is advised in advance of the possibility of such losses or damages, including but not limited to: (a) any loss of present or prospective profits or (b) any loss or damage arising where the relevant financial instrument is not the subject of a particular credit rating assigned by MOODY'S.

To the extent permitted by law, MOODY'S and its directors, officers, employees, agents, representatives, licensors and suppliers disclaim liability for any direct or compensatory losses or damages caused to any person or entity, including but not limited to by any negligence (but excluding fraud, willful misconduct or any other type of liability that, for the avoidance of doubt, by law cannot be excluded) on the part of, or any contingency within or beyond the control of, MOODY'S or any of its directors, officers, employees, agents, representatives, licensors or suppliers, arising from or in connection with the information contained herein or the use of or inability to use any such information.

NO WARRANTY, EXPRESS OR IMPLIED, AS TO THE ACCURACY, TIMELINESS, COMPLETENESS, MERCHANTABILITY OR FITNESS FOR ANY PARTICULAR PURPOSE OF ANY CREDIT RATING, ASSESSMENT, OTHER OPINION OR INFORMATION IS GIVEN OR MADE BY MOODY'S IN ANY FORM OR MANNER WHATSOEVER.

Moody's Investors Service, Inc., a wholly-owned credit rating agency subsidiary of Moody's Corporation ("MCO"), hereby discloses that most issuers of debt securities (including corporate and municipal bonds, debentures, notes and commercial paper) and preferred stock rated by Moody's Investors Service, Inc. have, prior to assignment of any credit rating, agreed to pay to Moody's Investors Service, Inc. for credit ratings opinions and services rendered by it fees ranging from \$1,000 to approximately \$5,000,000. MCO and Moody's Investors Service also maintain policies and procedures to address the independence of Moody's Investors Service credit ratings and credit rating processes. Information regarding certain affiliations that may exist between directors of MCO and rated entities, and between entities who hold credit ratings from Moody's Investors Service, Inc. and have also publicly reported to the SEC an ownership interest in MCO of more than 5%, is posted annually at <a href="www.moodys.com">www.moodys.com</a> under the heading "Investor Relations — Corporate Governance Charter Documents - Director and Shareholder Affiliation Policy."

Additional terms for Australia only: Any publication into Australia of this document is pursuant to the Australian Financial Services License of MOODY'S affiliate, Moody's Investors Service Pty Limited ABN 61 003 399 657AFSL 336969 and/or Moody's Analytics Australia Pty Ltd ABN 94 105 136 972 AFSL 383569 (as applicable). This document is intended to be provided only to "wholesale clients" within the meaning of section 761G of the Corporations Act 2001. By continuing to access this document from within Australia, you represent to MOODY'S that you are, or are accessing the document as a representative of, a "wholesale client" and that neither you nor the entity you represent will directly or indirectly disseminate this document or its contents to "retail clients" within the meaning of section 761G of the Corporations Act 2001. MOODY'S credit rating is an opinion as to the creditworthiness of a debt obligation of the issuer, not on the equity securities of the issuer or any form of security that is available to retail investors.

 $Additional\ terms\ for\ Japan\ only:\ Moody's\ Japan\ K.K.\ ("MJKK")\ is\ a\ wholly-owned\ credit\ rating\ agency\ subsidiary\ of\ Moody's\ Group\ Japan\ G.K.,\ which\ is\ wholly-owned\ by\ Moody's\ Moody's\$ Overseas Holdings Inc., a wholly-owned subsidiary of MCO. Moody's SF Japan K.K. ("MSFJ") is a wholly-owned credit rating agency subsidiary of MJKK. MSFJ is not a Nationally Recognized Statistical Rating Organization ("NRSRO"). Therefore, credit ratings assigned by MSFJ are Non-NRSRO Credit Ratings. Non-NRSRO Credit Ratings are assigned by an entity that is not a NRSRO and, consequently, the rated obligation will not qualify for certain types of treatment under U.S. laws. MJKK and MSFJ are credit rating agencies registered with the Japan Financial Services Agency and their registration numbers are FSA Commissioner (Ratings) No. 2 and 3 respectively.

MJKK or MSFJ (as applicable) hereby disclose that most issuers of debt securities (including corporate and municipal bonds, debentures, notes and commercial paper) and preferred stock rated by MJKK or MSFJ (as applicable) have, prior to assignment of any credit rating, agreed to pay to MJKK or MSFJ (as applicable) for credit ratings opinions and services rendered by it fees ranging from JPY100,000 to approximately JPY550,000,000.

MJKK and MSFJ also maintain policies and procedures to address Japanese regulatory requirements.

**REPORT NUMBER** 1390730

## **CLIENT SERVICES**

 Americas
 1-212-553-1653

 Asia Pacific
 852-3551-3077

 Japan
 81-3-5408-4100

 EMEA
 44-20-7772-5454



18